LCFF Budget Overview for Parents

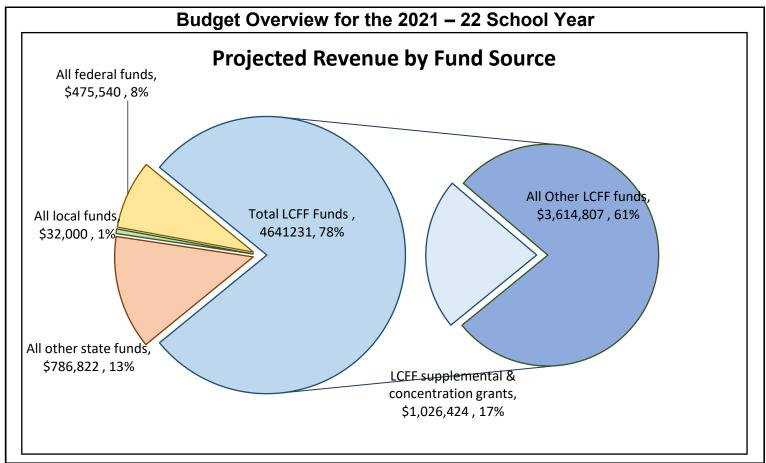
Local Educational Agency (LEA) Name: Century Communicty Charter

CDS Code: 19 64709 0107508

School Year: 2021 – 22

LEA contact information: Dana Means, Principal; (310) 412-2286; dmeans@centurycharter.org

School districts receive funding from different sources: state funds under the Local Control Funding Formula (LCFF), other state funds, local funds, and federal funds. LCFF funds include a base level of funding for all LEAs and extra funding - called "supplemental and concentration" grants - to LEAs based on the enrollment of high needs students (foster youth, English learners, and low-income students).

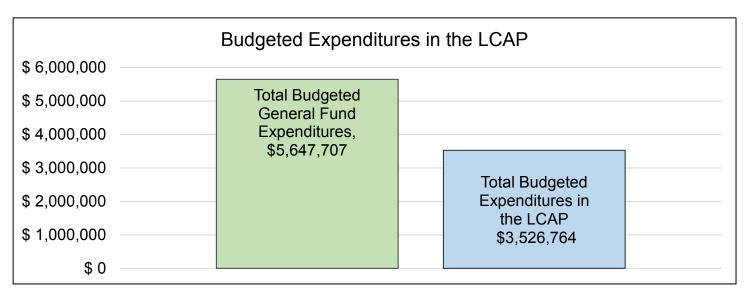


This chart shows the total general purpose revenue Century Communicty Charter expects to receive in the coming year from all sources.

The total revenue projected for Century Communicty Charter is \$5,935,593.00, of which \$4,641,231.00 is Local Control Funding Formula (LCFF), \$786,822.00 is other state funds, \$32,000.00 is local funds, and \$475,540.00 is federal funds. Of the \$4,641,231.00 in LCFF Funds, \$1,026,424.00 is generated based on the enrollment of high needs students (foster youth, English learner, and low-income students).

LCFF Budget Overview for Parents

The LCFF gives school districts more flexibility in deciding how to use state funds. In exchange, school districts must work with parents, educators, students, and the community to develop a Local Control and Accountability Plan (LCAP) that shows how they will use these funds to serve students.



This chart provides a quick summary of how much Century Communicty Charter plans to spend for 2021 – 22. It shows how much of the total is tied to planned actions and services in the LCAP.

Century Communicty Charter plans to spend \$5,647,707.00 for the 2021 – 22 school year. Of that amount, \$3,526,764.00 is tied to actions/services in the LCAP and \$2,120,943.00 is not included in the LCAP. The budgeted expenditures that are not included in the LCAP will be used for the following:

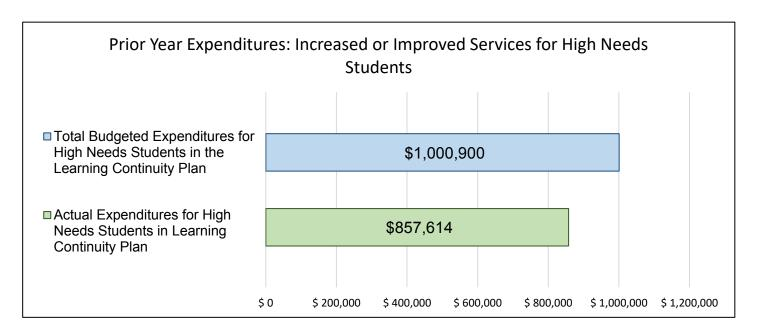
rent, oversight, non instructional consultants, utilities, repairs & maintenance, general insurance, depreciation, debt service, nutrition program

Increased or Improved Services for High Needs Students in the LCAP for the 2021 – 22 School Year

In 2021 - 22, Century Communicty Charter is projecting it will receive \$1,026,424.00 based on the enrollment of foster youth, English learner, and low-income students. Century Communicty Charter must describe how it intends to increase or improve services for high needs students in the LCAP. Century Communicty Charter plans to spend \$1,026,487.00 towards meeting this requirement, as described in the LCAP.

LCFF Budget Overview for Parents

Update on Increased or Improved Services for High Needs Students in 2020 – 21



This chart compares what Century Communicty Charter budgeted last year in the Learning Continuity
Plan for actions and services that contribute to increasing or improving services for high needs students
with what Century Communicty Charter estimates it has spent on actions and services that contribute to
increasing or improving services for high needs students in the current year.

In 2020 – 21, Century Communicty Charter's Learning Continuity Plan budgeted \$1,000,900.00 for planned actions to increase or improve services for high needs students. Century Communicty Charter actually spent \$857,614.00 for actions to increase or improve services for high needs students in 2020 – 21. The difference between the budgeted and actual expenditures of \$143,286.00 had the following impact on Century Communicty Charter's ability to increase or improve services for high needs students:

Some actions initially planned to be paid for out of supplemental/concentration funds were funded by COVID relief funds(additional hardware and software, College Success Services, LMU IDEAL Institute, summer school stipends and math intervention), Special Education funds (SPED speech therapist, and SPED TA support of teachers during distance learning), and Nutrition funding (lunch program costs). Remaining supplemental/concentration funds were used to support staffing of teachers and aides to maintain a low teacher to student ratio, and to provide admin support for family engagement.

Annual Update for Developing the 2021-22 Local Control and Accountability

Annual Update for the 2019–20 Local Control and Accountability Plan Year

Local Educational Agency (LEA) Name	Contact Name and Title	Email and Phone
Century Community Charter	Dana Means	dmeans@centurycharter.org
School	Principal	(310) 412-2286

The following is the local educational agency's (LEA's) analysis of its goals, measurable outcomes and actions and services from the 2019-20 Local Control and Accountability Plan (LCAP).

Goal 1

Our facilities will be in good repair and safe for all students.

State and/or Local Priorities addressed by this goal:

State Priorities: 1,6

Local Priorities

100% of repairs and/or improvements completed	Expected
2019-20: 100% of repairs and/or improvements completed	Actual

The interior walls of 2 offices and one classroom will be painted	Planned Action/Service
\$2,000 Supplemental and Concentration 5000-5999: Services And Other Operating Expenditures Painting to interior walls \$1,000 Supplemental and Concentration 5000-5999: Services And Other Operating Expenditures Boys and girls restrooms painted \$2,000 Supplemental and Concentration 5000-5999: Services And Other Operating Expenditures Boys and girls restrooms painted \$2,000 Supplemental and Concentration 5000-5999: Services And Other Operating Expenditures Tiles added to the bathroom walls in boys bathroom	Budgeted Expenditures
\$0 Supplemental and Concentration 5000-5999: Services And Other Operating Expenditures Painting to interior walls \$0 Supplemental and Concentration 5000-5999: Services And Other Operating Expenditures Boys and girls restrooms painted \$0 Supplemental and Concentration 5000-5999: Services And Other Operating Expenditures Tiles added to the bathroom walls in boys bathroom	Actual Expenditures

Janitorial supplies and cleaning	General maintenance and repairs to the building (electrical, door locks, oversized dumpster)	Office desk	New partitions added to the boy's bathroom	Replace ceilings in main hallways
\$42,869	\$4,000 Supplemental and Concentration 5000-5999: Services And Other Operating Expenditures	\$500 Supplemental and Concentration 5000-5999: Services And Other Operating Expenditures	\$4,000 Supplemental and Concentration 5000-5999: Services And Other Operating Expenditures	\$15,000 Supplemental and Concentration 5000-5999: Services And Other Operating Expenditures
\$43,285	\$6,415 Supplemental and Concentration 5000-5999: Services And Other Operating Expenditures	\$500 Supplemental and Concentration 5000-5999: Services And Other Operating Expenditures	\$,2254 Supplemental and Concentration 5000-5999: Services And Other Operating Expenditures	\$15,000 Supplemental and Concentration 5000-5999: Services And Other Operating Expenditures

And Other	5000-5999: Services	Base
And Other	5000-5999: Services	Base

A description of how funds budgeted for Actions/Services that were not implemented were used to support students, families, teachers, and staff.

used throughout the year. All of these actions except the interior painting were implemented as school was beginning and the janitorial supplies continued to be

A description of the successes and challenges in implementing the actions/services to achieve the goal

achieving this goal All of the major work we planned to do, we were able to take care of at the beginning of the school year. There were no challenges in

Goal 2

Families will have multiple opportunities to learn how to be active participants in their child's education and develop and maintain healthy communication with their child and school's community.

State and/or Local Priorities addressed by this goal:

	Local Priorities:	State Priorities: 3,6	

Expected	
Actual	

Parents will complete a survey. 75% of our parents will community. 2019-20: 9: report a sense of connectedness with our CCSS community.	2019-20: 97% of parents reported sense of connectedness with CCCS community
75% of our parents will complete volunteer hours.	2019-20: 70% of parents who completed volunteer hours
75% of our parents will participate in school fundraisers.	2019-20: 75% of parents who participated in school wide fundraisers
75% of our parents will participate in at least 3 out of 7	2019-20: 70% of parents who participated in at least 3 out of 7 general
60% of 8th grade parents participate in High School nights.	2019-20: 75% of 8th grade parents participated in High School nights

Our Special Education Coordinator will conduct Special Education parent workshops throughout the year. Our Special Education Coordinator will arrange these workshops, communicate with parents and translate workshops.	College Success Services will conduct parent workshops (2 each semester), train the trainer parent academy (once a year) and parent leadership institute (one each semester.)	Planned Action/Service
\$500 Special Education 5000-5999: Services And Other Operating Expenditures Parent meeting/classes general use \$3000 Special Education 1000-1999: Certificated Personnel Salaries Stipend	\$30,500 Supplemental and Concentration 5000-5999: Services And Other	Budgeted Expenditures
\$3000 Special Education 5000-5999: Services And Other Operating Expenditures Parent meeting/classes general use \$3000 Special Education 1000-1999: Certificated Personnel Salaries Stipend	\$30,500 Supplemental and Concentration 5000-5999: Services And Other	Actual Expenditures

Parents of English Learners will meet regularly to discuss their child's level of proficiency and learn about resources to assist their child with the English Language.	Trained staff will conduct Literacy Classes for parents to promote literacy at home. Parent Coordinator will work with parents to provide information about our school, assist them in areas of need as it relates to their engagement and involvement.
\$500 Supplemental and Concentration 5000-5999: Services And Other Operating Expenditures \$6,000 Supplemental and Concentration	\$9,000 Supplemental and Concentration 1000-1999: Certificated Personnel Salaries Stipend \$500 Supplemental and Concentration 5000-5999: Services And Other Operating Expenditures Parent meeting/classes general use \$5,000 Supplemental and Concentration 1000-1999: Certificated Personnel Salaries Stipend
\$0 Supplemental and Concentration 5000-5999: Services And Other Operating Expenditures \$6,000 Supplemental and Concentration	\$9,000 Supplemental and Concentration 1000-1999: Certificated Personnel Salaries Stipend \$0 Supplemental and Concentration 5000-5999: Services And Other Operating Expenditures Parent meeting/classes general use \$5,000 Supplemental and Concentration 1000-1999: Certificated Personnel Salaries Stipend

Mothers will have the amazing opportunity of spending time with their child at the annual Mother, Child Tea as they enjoy the afternoon.	Parents will have the opportunity to meet with Ms. Garcia during our morning Cafecitos to discuss important school announcements and upcoming events.	Family Nights will give parents the opportunity to actively participate in curricular based activities led by teachers in those specific subject matters.	Parents as Leader (PAL's) will meet twice a month to collaborate in planning school activities. PAL's coordinator will communicate, arrange meetings and assist in planning activities throughout the year.	
\$300 Supplemental and Concentration	\$100 Base 5000-5999: Services And Other Operating Expenditures	\$500 Base 5000-5999: Services And Other Operating Expenditures	\$500 Supplemental and Concentration 5000-5999: Services And Other Operating Expenditures \$5,000 Supplemental and Concentration 1000-1999: Certificated Personnel Salaries Stipend	1000-1999: Certificated Personnel Salaries Stipend
\$0 Supplemental and Concentration	\$100 Base 5000-5999: Services And Other Operating Expenditures	\$500 Base 5000-5999: Services And Other Operating Expenditures	\$0 Supplemental and Concentration 5000-5999: Services And Other Operating Expenditures \$5,000 Supplemental and Concentration 1000-1999: Certificated Personnel Salaries Stipend	1000-1999: Certificated Personnel Salaries Stipend

General Parent Meetings will take place to address topics of interest/concern as they arise through the year.	CCCS will conduct a State of the Union Parent Meeting mid year to share the following with parents: LCAP goals and progress Budget Information School Information Student overall progress	CCCS will conduct two High School Nights during semester 1 to allow the opportunity for 7th and 8th grade parents to attend informational sessions presented by various high schools.	Den Parent Meetings will be held once each semester to promote Den Pride in all our families.	Technology Workshops will be provided to parents to assist them in navigating the technological aspects of their child's education. We will teach how to access their child's grades, navigate our website, their teacher's weeblies and email their teachers.	Wellness Workshops will be provided monthly for parents in order to bring light to the importance of specific topics and strategies to develop and maintain well being in our families. A Wellness newsletter will go out every second Wednesday of the month.
					5000-5999: Services And Other Operating Expenditures \$500 Supplemental and Concentration 5000-5999: Services And Other Operating Expenditures
					\$000-5999: Services And Other Operating Expenditures \$0 Supplemental and Concentration 5000-5999: Services And Other Operating Expenditures

Parents will be able to sign up to donate and volunteer in various ways throughout the year. In order to better serve our community, translation services will be used to translate all documents that are sent home.	CCCS will provide various forms of communication to ensure all families are informed at all times. • ParentSquare • Newsletter • Website • SchoolMint • Parent Handbook	CCCS will conduct our annual fundraisers (Bear Bounce Festivall, Spring Raffle, Legacy Tiies)	New and returning Parent Orientations will be conducted in August to familiarize/remind parents of our mission, expectations for all, opportunities as we welcome them to a new school year.
\$1,623 5000-5999: Services And Other Operating Expenditures	\$1,020 Supplemental and Concentration 5000-5999: Services And Other Operating Expenditures Parent Square \$5,100 Supplemental and Concentration 5000-5999: Services And Other Operating Expenditures School Mint	\$7,000 Supplemental and Concentration 5000-5999: Services And Other Operating Expenditures	
\$5,230 \$11,102 5000-5999: Services And Other Operating Expenditures	duplicate under Goal 4	\$3,382 Supplemental and Concentration 5000-5999: Services And Other Operating Expenditures	

and staff. A description of how funds budgeted for Actions/Services that were not implemented were used to support students, families, teachers

Family Night did not occur, Mothers Tea, spring fundraiser. College Success Services will conduct parent workshops- Spring cancelled and funds were applied for Fall 2020. The PALs events,

All other events took place, although they transitioned to a virtual format

A description of the successes and challenges in implementing the actions/services to achieve the goal

97% of parents reported a sense of connectedness with the CCCS community on our annual family survey. Considering the challenges continued to feel connected to the school. We were able to smoothly transition all of our family events to a virtual format. We used meetings and events did take a lot of time, but we all persevered. Parent Square to communicate how to access these events virtually. Training the parents how to use the virtual tools to participate in faced by a swift school closure and transition to distance learning caused by the pandemic, we are very proud that our families

Goal 3

attendance, and student academic achievement Century Community Charter School will have a culture and climate that is positive and promotes positive student behavior,

State and/or Local Priorities addressed by this goal:

State Priorities: 5,6

Local Priorities:

Expected	
Actual	

2019-20: no data 2018-19: 4.6% 2019-20: 1.9% 2018-19: 7.6% 2019-20: 0%	Chronic absence rate Suspension Rate Expulsion Rate
2019-20: 83% of students report feeling safe, respected, belonging, and access to resources to aid in social emotional wellness	Student survey: % of students who report feeling safe, respected, sense of belonging, and have access to resources to aid in social emotional wellness Student survey will report that 80% are connected to the school community.
2019-20: no data 2019-20: 97% ADA	There will not be more than 45 referrals (includes BBP) per month. ADA 98%
2019-20 Students with GPA at or above 2.5 6th grade: 87% 7th grade: 80% 8th grade: 78%	% of students with GPA at or above 2.5 by grade level 6th grade 78% 7th grade 80% 8th grade 80%
2019-20 Students on GPA Board 6th grade:83 % 7th grade: 76 % 8th grade: 69%	Students on the GPA Board (3.0 or higher): % of students by grade level 6th grade 60% 7th grade 65% 8th grade 50%

Planned Budgeted Actual Expenditures Action/Service Expenditures
Uniforms for students to feel a sense of pride in self and school *full uniform- vest with den patch, white button down shirt, navy blue uniform pants * Wednesday spirit attire- Den polos \$29,546 \$29,546 \$upplemental and Concentration \$concentration

Den Days (on minimum days) Organized by the Pipeline team (9 teachers receive a stipend) * includes challenges between the different dens * student participation is earned * students unable to participate will go to study hall with grade level teacher providing supplemental work to assist with student achievement *attendance clerk stipend to monitor student attendance and incentives * Extended Days/Wednesdays focus on SEL/character curriculum	*Friday- Den T-shirts (earned privilege by selecting any one of the following: participation in after school enrichments, Name on the GPA board, no referrals, no uniform violations, 100% homework completion) *Honors polo with jeans for those with a 3.5 GPA or higher *"Don't B Average t-shirts for 3.5 and above GPA and those demonstrating improvement academically or behaviorally
\$49,000 Supplemental and Concentration 1000-1999: Certificated Personnel Salaries Stipend Pipeline Leadership Team stipends at 7K each \$10,000 Supplemental and Concentration 4000-4999: Books And Supplies Den activities \$6,000 Supplemental and Concentration	4000-4999: Books and Supplies Ties, vests, pants, polos, yellow school t-shirts, Don't B Average t-shirts
\$49,000 Supplemental and Concentration 1000-1999: Certificated Personnel Salaries Stipend Pipeline Leadership Team stipends at 7K each \$183 Supplemental and Concentration 4000-4999: Books And Supplies Den activities \$6,000 Supplemental and Concentration	4000-4999: Books and Supplies Ties, vests, pants, polos, yellow school t-shirts, Don't B Average t-shirts

Student reward trips- *WOLF Camp- students with a 3.5 GPA along with teacher referral of students with lower GPA's, but demonstrate leadership potential *China trip	Positive Behavior Intervention and Support (PBIS) *Includes School-wide intervention System (data tracker of referrals) * stipend for staff inputting data	
\$171,360 Supplemental and Concentration	\$3,000 Supplemental and Concentration 5000-5999: Services And Other Operating Expenditures PBIS training at LACOE \$5,000 Supplemental and Concentration 2000-2999: Classified Personnel Salaries SWIS data entry \$300 Supplemental and Concentration 5000-5999: Services And Other Operating Expenditures SWIS program for data entry of ODR's	2000-2999: Classified Personnel Salaries Attendance tracking
\$100,147 Supplemental and Concentration	\$3,000 Supplemental and Concentration 5000-5999: Services And Other Operating Expenditures PBIS training at LACOE \$5,000 Supplemental and Concentration 2000-2999: Classified Personnel Salaries SWIS data entry \$300 Supplemental and Concentration 5000-5999: Services And Other Operating Expenditures SWIS program for data entry of ODR's	2000-2999: Classified Personnel Salaries

Mental Health Program: * School therapist /PBIS stipend * School therapist for students with IEP's * School counselor focusing solely on day to day discipline *Intervention counselor	Sports and enrichments contribute to students overall ability to function during the school day. *Athletic Director stipend *ASES after school program * I AM productions provides music lessons and theatrical performances	* Raging Waters *Skyzone *Honduras/ Galapagos scholarship *Knott's Berry farm *8th grade science trip to Astro Camp
\$56,000 Base 2000-2999: Classified Personnel salary for the school-wide therapist \$9,000	\$3,000 Supplemental and Concentration 1000-1999: Certificated Personnel Salaries Stipend athletic director stipend \$163,800 After School Education and Safety (ASES) N/A BBP program \$20,000 ASES 5000-5999: Services And Other Operating Expenditures I AM Productions music program	5000-5999: Services And Other Operating Expenditures The listed trips
\$56,000 Base 2000-2999: Classified Personnel salary for the school-wide therapist \$9,209	\$3,000 Supplemental and Concentration 1000-1999: Certificated Personnel Salaries Stipend athletic director stipend \$163,800 After School Education and Safety (ASES) N/A BBP program \$11,000 ASES 5000-5999: Services And Other Operating Expenditures I AM Productions music program	5000-5999: Services And Other Operating Expenditures The listed trips

3 day Staff retreat: * the entire staff will focus on how to highlight strengths and weakness to better serve CCCS students *staff will have a variety of PD's during this time to reaffirm our duties and commitment to the overall culture and climate of CCCS, which contributes to the overall academic success of all students. * Andre Agassi Charter 6-12 School for Admin team to collaborate on best practices as we seek to grow CCCS.	
\$41,000 Supplemental and Concentration 5000-5999: Services And Other Operating Expenditures Staff Retreat \$5,000	Special Education 5000-5999: Services And Other Operating Expenditures School therapist for students with IEPS \$5,000 Supplemental and Concentration 2000-2999: Classified Personnel School counselor focusing solely on day to day discipline \$5,000 Supplemental and Concentration 1000-1999: Certificated Personnel Salaries Intervention counselor stipend
\$46,245 Supplemental and Concentration 5000-5999: Services And Other Operating Expenditures Staff Retreat \$0	Special Education 5000-5999: Services And Other Operating Expenditures School therapist for students with IEPS \$5,000 Supplemental and Concentration 2000-2999: Classified Personnel School counselor focusing solely on day to day discipline \$5,000 Supplemental and Concentration 1000-1999: Certificated Personnel Salaries Intervention counselor stipend

SEL curriculum development & workshops Friendship Clubpromotes inclusion & connects SpEd students with gen. ed. friends.	
	Supplemental and Concentration 5000-5999: Services And Other Operating Expenditures Trip for 3 to Andre Agassi Charter
	Supplemental and Concentration 5000-5999: Services And Other Operating Expenditures Trip for 3 to Andre Agassi Charter

and staff. A description of how funds budgeted for Actions/Services that were not implemented were used to support students, families, teachers,

and teachers. Teachers, staff, and administrators were able to attend our Staff Retreat in the Fall and all students activities and sports continued up until the school closure in March. Although we were not able to hold DEN days, student reward trips, and the staff trip to virtual learning by rewarding students with gift cards and doughnut days Andre Agassi Charter after the school closure, we reallocated that money to incentivize students attendance and engagement during All of the funds budgeted for these actions/services were expended to cultivate a positive school climate to support students, families,

A description of the successes and challenges in implementing the actions/services to achieve the goal

report feeling safe, respected, belonging, and having access to resources to aid in social emotional wellness. Suspensions were down from 7.6% in 2018-19 to 1.9% in 2019-20. Sports and enrichments contributed to students' overall ability to function during the school day. School pride events and materials contributed to a sense of belonging to a larger community. Our attempts at building a positive school culture prior to the school closure were overall successful. In 2019-20, 83% of students

After the school closure, maintaining student engagement became much more challenging. We attempted to maintain a lot of what we were doing remotely with regular celebrations. The students who logged in regularly continued to be engaged, but there were a number of students who did not log in regularly and despite numerous outreach efforts, did not reconnect to the school community.

Goal 4

Teachers are credentialed and trained to teach our 21st Century Learners.

State and/or Local Priorities addressed by this goal:

State Priorities: 1,4

Local Priorities:

Expected	Actual
	2019-20: 67% of teachers fully credentialed and properly
% of teachers credentialed and properly assigned	assigned
Teacher survey: % of teachers who report they have been	2019-20: 98% of teachers report they have been appropriately
appropriately trained & are confident teaching the CCSS, inputting	trained and are confident teaching the CCSS, inputting data, and
data, and scoring assignments using standards-based grading	scoring assignments using standards-based grading
Teacher evaluations: % of teachers evaluated once and observed	2019-20: 100% of teachers evaluated once and observed 3x per
3x per semester	semester
	2019-20: 20% of teachers received ongoing lesson and unit plan
% of teachers receiving ongoing lesson and unit plan feedback	feedback from the Dean of Instruction and Curriculum
from the Dean of Instruction and Curriculum; % receiving ongoing	
feedback from department chairs	100% received ongoing feedback from department chairs
	2019-20:
	100% of teachers who used accountability sheet as it relates to
% of teachers using accountability sheet as it relates to ELLs	ELLS

100% of teachers utilizing videotaping, reflections, and Teacher ISPs to self-monitor and reflect on teaching practices 2019-20:

100% of teachers who utilized videotaping, reflections, and Teacher ISPs to self-monitor and reflect on teaching practices

Concentration	Supplemental and	\$5,000	Andre Agassi CHarter High School	Expenditures	And Other Operating	5000-5999: Services	Supplemental and Concentration	\$3,000	LACOE	Expenditures	And Other Operating	5000-5999: Services	Concentration	Supplemental and	\$7,400	Charter Conf.	Expenditures	And Other Operating	5000-5999: Services	Concentration	Supplemental and	\$4,275	Math Conf.	Expenditures	And Other Operating	5000-5999: Services	Concentration	Supplemental and
Concentration	Supplemental and	\$1,107	Andre Agassi CHarter High School	Expenditures	And Other Operating	5000-5999: Services	Supplemental and Concentration	\$0	LACOE	Expenditures	And Other Operating	5000-5999: Services	Concentration	Supplemental and	\$7,400	Charter Conf.	Expenditures	And Other Operating	5000-5999: Services	Concentration	Supplemental and	\$4,530	Math Conf.	Expenditures	And Other Operating	5000-5999: Services	Concentration	Supplemental and

Provide essential and accessible teacher/parent communication through SchoolMint, Hero, Blackboard, Parent Squared, SWIS, PowerSchool.	
\$12,546 Supplemental and Concentration 5000-5999: Services And Other Operating Expenditures School Mint \$5,100 Supplemental and Concentration	5000-5999: Services And Other Operating Expenditures CUE \$7,140 Supplemental and Concentration 5000-5999: Services And Other Operating Expenditures CABE \$7,140 Supplemental and Concentration 5000-5999: Services And Other Operating Expenditures CABE Parents \$1,224
\$6,721 Supplemental and Concentration 5000-5999: Services And Other Operating Expenditures School Mint \$2,381 Supplemental and Concentration	5000-5999: Services And Other Operating Expenditures CUE \$0 Supplemental and Concentration 5000-5999: Services And Other Operating Expenditures CABE \$0 Supplemental and Concentration 5000-5999: Services And Other Operating Expenditures CABE Parents \$0

\$4,000 Supplemental and Concentration	\$4,000 Supplemental and Concentration	Beginning Teacher Support Induction and Administrative Credential Clearance (through LACOE)
5000-5999: Services And Other Operating Expenditures Hero \$1,000 Supplemental and Concentration 5000-5999: Services And Other Operating Expenditures Parent Square \$350 Supplemental and Concentration 5000-5999: Services And Other Operating Expenditures SWIS \$0 Supplemental and Concentration 5000-5999: Services And Other Operating Expenditures SWIS \$0 Supplemental and Concentration 5000-5999: Services And Other Operating Expenditures Blackboard 0	And Other Operating Expenditures Hero \$2,244 Supplemental and Concentration 5000-5999: Services And Other Operating Expenditures Parent Square \$1,020 Supplemental and Concentration 5000-5999: Services And Other Operating Expenditures SWIS \$306 Supplemental and Concentration 5000-5999: Services And Other Operating Expenditures SWIS \$306 Supplemental and Concentration 5000-5999: Services And Other Operating Expenditures Blackboard \$3,876	

Teacher Salaries support staff salaries employee benefits	This action was repeated.	Two ELL coordinators to provide on-going support and PD	ELPAC coordinator	HR Director Stipend for maintaining the records for teacher programs	
\$2,926,679 Base 1000-1999: Certificated Personnel		\$8,000 Supplemental and Concentration 1000-1999: Certificated Personnel Salaries Stipend	\$3,000 Supplemental and Concentration 1000-1999: Certificated Personnel Salaries Stipend	\$6,000 Supplemental and Concentration 2000-2999: Classified Personnel Salaries Stipend	5000-5999: Services And Other Operating Expenditures
\$933,425 Base 1000-1999: Certificated Personnel		\$8,000 Supplemental and Concentration 1000-1999: Certificated Personnel Salaries Stipend	\$3,000 Supplemental and Concentration 1000-1999: Certificated Personnel Salaries Stipend	\$6,000 Supplemental and Concentration 2000-2999: Classified Personnel Salaries Stipend	5000-5999: Services And Other Operating Expenditures

Dean of Curriculum and Instruction will utilize the observation tool "Swivel" which will allow for real time observation without the intrusion of another adult. This allows for video footage to be collected and reviewed to enhance best practices. **Partnership with LMU-IDEAL institute	
\$59,271 Supplemental and Concentration 4000-4999: Books and Supplies "Swivel" observation tool \$5,000 Supplemental and Concentration 5000-5999: Services And Other Operating Expenditures	Salaries Teacher Salaries \$1,043,563 After School Education and Safety (ASES) 2000-2999: Classified Personnel Salaries support staff salaries \$904,006 Base 3000-3999: Employee Benefits \$979,110
\$22,830 Supplemental and Concentration 4000-4999: Books and Supplies "Swivel" observation tool \$44,080 Supplemental and Concentration 5000-5999: Services And Other Operating Expenditures	Salaries Teacher Salaries \$211,563 After School Education and Safety (ASES) 2000-2999: Classified Personnel Salaries support staff salaries \$889,587 Base 3000-3999: Employee Benefits n/a

Newly established Data Team: this team will receive and decipher student data to determine student progress in ELA/Math & Science. The data team consists of 4 staff members who will receive stipends for their work. They will also hold teachers accountable for using data to inform lesson planning.	
\$20,000 Base 1000-1999: Certificated Personnel Salaries Stipends for data team	LMU-IDEAL institute \$54,271
\$20,000 Base 1000-1999: Certificated Personnel Salaries Stipends for data team	LMU-IDEAL institute n/a

and staff A description of how funds budgeted for Actions/Services that were not implemented were used to support students, families, teachers,

to the school closure was the National Conference for Teachers of English (NCTE). All of the other conferences were cancelled. The All of the funds budgeted for these actions and services were implemented, except the only professional conference that occurred prior money budgeted for those conferences was reallocated to teacher and aides staffing to maintain low teacher to student ratio

A description of the successes and challenges in implementing the actions/services to achieve the goal

partnership was very helpful in the transition because we were already set up for blended learning and our teachers and students were in such a short period of time, but it was easier for us than other schools. familiar with the various educational technology applications. Of course, it was still a challenge to transition to 100% distance learning The success of these actions were apparent in how well we were able to transition to virtual learning. The LMU-IDEAL institute

Teachers were not able to attend these very valuable professional conferences to further expand their professional knowledge and

Goal 5

Our students will demonstrate proficiency in reading and math.

State and/or Local Priorities addressed by this goal:

State Priorities: 1,6

Local Priorities:

Expected	Actual
	2019-20 SBAC Cancelled
For the 2019-20 school year students in the 6th, 7th, and 8th	2018-19 SBAC % meeting or exceeding ELA standards:
grades will demonstrate a 2% growth in ELA in the range of	45.2% (an increase of 0.9% from 17-18)
students exceeding or meeting the standard.	
For the 2019-20 school year students in the 6th, 7th, and 8th	2019-20 SBAC Cancelled
grades will demonstrate a 2% growth in Math in the range of	2018-19 SBAC % meeting or exceeding Math standards:
students exceeding or meeting the standard.	17.4% (a decrease of 6.5% from 17-18)
At the end of the school year out Achieve 3000 Lexile growth will be +40 for all students.	2019-20: Overall student gain of +53 Lexile points
	2019-20: 12.2% Overall EL Reclassification Rate
	2018-19: 0% Overall EL Reclassification Rate
	ELPAC % scoring 3 or 4
Of the English Learner's tested they will reclassify at 45% in the 6th grade, 45% iin the 7th grade, and 45% in the 8th grade.	2017-18: 80.9% 2018-19: 73.2%
85% of the 8th graders will participate in the graduation ceremony. Doing so means they finished with at least a 2.0 GPA, no more	2019-20: 100% of 8th grade students participating in graduation ceremony
than 1 D, no F's, and no U's.	

2018-19 SPED SBAC % meeting or exceeding ELA standards: the next 13.9%(a decrease of 3.6% from 17-18) 2018-19 SBAC % meeting or exceeding Math standards:	SPED population will demonstrate growth from one year to the next on SBAC. They will also demonstrate progress using additional 2018-19 SPED SBAC % meeting or exceeding on SBAC. They will also demonstrate progress using additional 2018-19 SBAC % meeting or exceeding the following specific states of the control of the co
SBAC Achieve 3000 Imagine Math IXL (no data available for 19-20 due to school closures)	
(numbers skewed due to COVID-19)	

Planned Action/Service	Budgeted Expenditures	Actual Expenditures
Physical Education equipment and supplies	\$1,000 Supplemental and Concentration 4000-4999: Books and Supplies Equipment and supplies	\$4,529 Supplemental and Concentration 4000-4999: Books and Supplies Equipment and supplies
Teachers will have a variety of educational software to supplement the common core curriculum and provide data through assessments. *Achieve 3000 differentiated computer reading curriculum *Illuminate benchmark assessments	\$37,740 Supplemental and Concentration 5000-5999: Services And Other Operating Expenditures Achieve 3000 \$30,600	\$24,560 Supplemental and Concentration 5000-5999: Services And Other Operating Expenditures Achieve 3000 \$5,599

4000-4999: Books and Supplies	4000-4999: Books and Supplies	
Supplemental and Concentration	Supplemental and Concentration	
\$2,495	\$1,224	
Vocabulary.com	Vocabulary.com	
Supplies	Supplies	
4000-4999: Books and	4000-4999: Rooks and	*Vocabulary.com
Supplemental and Concentration	Supplemental and Concentration	* Moby max
\$0	\$1,428	*hrainpon
Brainpop	Brainpop	*Flocabulary
Supplies	Supplies	*Imagine math skill practice
4000-4999: Books and	4000-4999: Books and	*XL
Concentration	Concentration	*vocabulary.com
Supplemental and	Supplemental and	core curriculum and provide a variety of supports and practice.
\$1,895	\$2,040	Students will have the use of educational software to supplement the common
Flocabulary	Flocabulary	
Supplies	Supplies	
4000-4999: Books and	4000-4999: Books and	
Concentration	Concentration	
\$4,500 Supplemental and	\$19,686 Supplemental and	
	\$7,140	
Z/A	Assessments	
Illuminate Assessments	Illuminate	
Expenditures	Expenditures	
And Other Operating	And Other Operating	
5000-5999: Services	5000-5999: Services	
Concentration	Supplemental and Concentration	
)	•	

Common Core project based math classrooms will have the necessary curriculum and curriculum supports *text books that are aligned to the CCSS	Practical math classroom provided as an intervention class to our "cusp" students (on the verge of CAASPP proficiency) *Teacher materials (Share from summer boot camp) Imagine math (Shared with boot camp and math program)	
\$20,000 Supplemental and Concentration 4000-4999: Books And Supplies Math Text Books	\$37,440 Supplemental and Concentration 2000-2999: Classified Personnel Salaries Intervention class support staff	MobyMax \$2,142 Supplemental and Concentration 4000-4999: Books and Supplies IXL \$612 Supplemental and Concentration 4000-4999: Books and Supplies Imagine Math \$12,240
\$28,163 Supplemental and Concentration 4000-4999: Books And Supplies Math Text Books	\$37,440 Supplemental and Concentration 2000-2999: Classified Personnel Salaries Intervention class support staff	MobyMax \$699 Supplemental and Concentration 4000-4999: Books and Supplies IXL \$12,500 Supplemental and Concentration 4000-4999: Books and Supplies Imagine Math N/A

The Science department continues to transition to the NGSS standards prior to full implementation. The science classes utilize project based, hands on learning opportunities to engage students in the classroom. Each class will be equipped with the necessary supplies.	Every classroom will have the necessary technology to prepare every student for the 21st century. This will assist in activating student's ability to access information and prepare for college and careers.	Every department will have a department chair that will work directly with the Dean of Instruction and curriculum to ensure all departments are teaching the standards based curriculum mandated by CCCS.
\$10,000 Supplemental and Concentration 4000-4999: Books And Supplies Science Equipment \$4,000 Supplemental and Concentration	\$10,000 Supplemental and Concentration 4000-4999: Books And Supplies Swivel camera \$5,000 Supplemental and Concentration 4000-4999: Books And Supplies Computers less than 5K	\$35,000 Supplemental and Concentration 1000-1999: Certificated Personnel Salaries Stipends
\$0 Supplemental and Concentration 4000-4999: Books And Supplies Science Equipment \$2,250 Supplemental and Concentration	\$0 Supplemental and Concentration 4000-4999: Books And Supplies Swivel camera \$12.606 Supplemental and Concentration 4000-4999: Books And Supplies Computers less than 5K	\$35,000 Supplemental and Concentration 1000-1999: Certificated Personnel Salaries Stipends

All new students will be tested in basic math skills. If proficiency is not met the new students will be required to attend Summer Math Boot camp. Returning students will also be referred to Summer Math boot camp.	The ELA classrooms use novels to connect to the common state standards. The curriculum is designed to be interactive and project based.	
\$22,500 Supplemental and Concentration 1000-1999: Certificated Personnel Salaries	\$34,677 Supplemental and Concentration 4000-4999: Books And Supplies ELA novels \$14,277 Supplemental and Concentration 4000-4999: Books And Supplies Textbooks and core curricula materials \$20,400	4000-4999: Books And Supplies Legends of Learning \$3,000 Supplemental and Concentration 4000-4999: Books And Supplies Summer school Stem and robotics program
\$22,500 Supplemental and Concentration 1000-1999: Certificated Personnel Salaries	\$7,349 Supplemental and Concentration 4000-4999: Books And Supplies ELA novels n/a Supplemental and Concentration 4000-4999: Books And Supplies Textbooks and core curricula materials n/a	4000-4999: Books And Supplies Legends of Learning \$3,000 Supplemental and Concentration 4000-4999: Books And Supplies Summer school Stem and robotics program

Students having difficulty during the regular school year will receive supplemental educational opportunities during the summer with small class sizes and a shorter day. Support staff to prepare the school for summer use Students will be able to participate in a sports camp during the summer to keep them active and safe during the summer.	
\$51,000 Supplemental and Concentration 1000-1999: Certificated Personnel Salaries 11 teachers \$33,000 Supplemental and Concentration 2000-2999: Classified Personnel Salaries 6 teachers assistants	3 teachers \$12,000 Supplemental and Concentration 2000-2999: Classified Personnel Salaries 2 teachers assistants \$6,000 Supplemental and Concentration 4000-4999: Books And Supplies Ironbox Math Fluency Books \$4,500
\$51,000 Supplemental and Concentration 1000-1999: Certificated Personnel Salaries 11 teachers \$33,000 Supplemental and Concentration 2000-2999: Classified Personnel Salaries 6 teachers assistants	\$12,000 Supplemental and Concentration 2000-2999: Classified Personnel Salaries 2 teachers assistants \$2,269 Supplemental and Concentration 4000-4999: Books And Supplies Ironbox Math Fluency Books n/a

85% of 8th graders will participate in graduation ceremony: *grade level chairs will prepare students for the expectations for graduation, and conduct meeting with student-led groups *field trips for achievement incentives *8th grade leadership class to lead the "charge" for all 8th graders to get involved in their own success.	"Crash Course" for EL students in the summer to aid in reclassification efforts. • Teacher Professional Development of ELD Standards, Classroom strategies to assist in EL's in areas of deficit, and develop necessary skills to demonstrate language proficiency. • Track students overall progress using Illuminate	
\$15,260 Supplemental and Concentration 1000-1999: Certificated Personnel Salaries Stipend \$4,000	\$15,000 Supplemental and Concentration 1000-1999: Certificated Personnel Salaries \$9,000 Supplemental and Concentration 2000-2999: Classified Personnel Salaries	\$18,000 Supplemental and Concentration 4000-4999: Books And Supplies Supplies and equipment \$2,000
\$4,000 Supplemental and Concentration 1000-1999: Certificated Personnel Salaries Stipend \$8,000	\$15,000 Supplemental and Concentration 1000-1999: Certificated Personnel Salaries \$9,000 Supplemental and Concentration 2000-2999: Classified Personnel Salaries	\$220 Supplemental and Concentration 4000-4999: Books And Supplies Supplies Supplies and equipment n/a

Our special education students will demonstrate growth academically, socially and emotionally as evidenced in their IEP goals: *SpEd director stipend to oversee all IEP's, ensure compliance, align goals with general education curriculum, attend trainings and run meetings *2 SpEd instructional aids salary and stipends * RSP teacher salaries *Edlogical for speech and language services *Occupational therapist	
\$172,743 Special Education 1000-1999: Certificated Personnel Salaries Stipends \$15,000 Special Education 5000-5999: Services And Other Operating Expenditures Edlogic- Speech and Language Therapist \$40,800 Special Education	Supplemental and Concentration 5000-5999: Services And Other Operating Expenditures Field trips- Knott's, Raging Waters, Dinner Dance \$8,060 Supplemental and Concentration 4000-4999: Books And Supplies Incentives - T-shirt's, sweatshirts \$3,200
\$129,096 Special Education 1000-1999: Certificated Personnel Salaries Stipends \$15,000 Special Education 5000-5999: Services And Other Operating Expenditures Edlogic- Speech and Language Therapist 0 Special Education	Supplemental and Concentration 5000-5999: Services And Other Operating Expenditures Field trips- Knott's, Raging Waters, Dinner Dance \$4,693 Supplemental and Concentration 4000-4999: Books And Supplies Incentives - T-shirt's, sweatshirts n/a

We will not participate in Genius Hour this year.	Electives supporting CCSS cross-curriculum connection	SBAC CAASPP testing coordinator IT coordinator Student support	
\$0	\$15,000 Supplemental and Concentration 1000-1999: Certificated Personnel Salaries Stipends	\$20,000 Supplemental and Concentration 1000-1999: Certificated Personnel Salaries Stipend CAASPP Coordinator \$10,000 Supplemental and Concentration 2000-2999: Classified Personnel Salaries IT Coordinator and Student support \$10,000	1000-1999: Certificated Personnel Salaries Occupational Therapist \$5,100
n/a	\$15,000 Supplemental and Concentration 1000-1999: Certificated Personnel Salaries Stipends	\$10,000 Supplemental and Concentration 1000-1999: Certificated Personnel Salaries Stipend CAASPP Coordinator \$10,000 Supplemental and Concentration 2000-2999: Classified Personnel Salaries IT Coordinator and Student support n/aerror	1000-1999: Certificated Personnel Salaries Occupational Therapist n/a

Goal Analysis

and staff. A description of how funds budgeted for Actions/Services that were not implemented were used to support students, families, teachers

Occupational Therapist this year. All of these budgeted funds were used to implement the actions/services above, except we did not need the services of the

A description of the successes and challenges in implementing the actions/services to achieve the goal

the students who were not attending, we were not able to collect data demonstrating learning/learning losses continued utilizing regular material pick-ups to ensure students had what they needed to participate in class activities. Imagine Math, distance learning. It was still a challenge to implement 100% remotely. Our elective classes and core class project-based learning Achieve 3000, and Illuminate assessment data shows we were able to maintain academic growth for students attending. However for partnership with the LMU-IDEAL institute, we already had and were using EdTech. This gave us a head start to easily transition to Each of our summer academic and sports programs occurred in the summer prior to the 19-20 school year beginning. Because of our

attended our summer school program. (attendance data post-closure?) Student engagement was challenging after the school closures. However, 50% of students who were disengaged during the Spring

We were still able to have 8th grade graduation and spent money on lawn signs and sweatshirts to celebrate our students

Annual Update for the 2020–21 Learning Continuity and Attendance Plan

Continuity Plan). The following is the local educational agency's (LEA's) analysis of its 2020-21 Learning Continuity and Attendance Plan (Learning

In-Person Instructional Offerings

Actions Related to In-Person Instructional Offerings

Description	Total Budgeted Funds	Estimated Actual Expenditures	Contributing
Maintaining a safe environment during the COVID-19 pandemic:	000,88	\$37,000	Y
Plexiglass desk dividers			
Sanitizing stations			
Traffic pattern stickers			
COVID-19 hygiene posters			
Sanitizing supplies for the classrooms			
Contactless thermometers			
Enhance the wireless infrastructure	8,000	\$10,141	Y

what was implemented and/or expended on the actions A description of any substantive differences between the planned actions and/or budgeted expenditures for in-person instruction and

All of these have been purchased in preparation for in-person for learning. We have had 20 students on campus doing virtual learning since school began in the Fall. This group consisted of our highest needs students: students with disabilities and students with lack of and have since resumed this support. reliable technology (even with provided hot spots). We suspended this during our winter surge from December to the end of January,

Analysis of In-Person Instructional Offerings

A description of the successes and challenges in implementing in-person instruction in the 2020-21 school year.

when it is safe to do so. We have been able to provide support to students with disabilities and students with technology needs to ensure they are able to engage in distance learning successfully and safely on campus. Due to local health orders, we have not been able to provide in-person instruction. We are taking all of the necessary steps to re-open

Distance Learning Program

Actions Related to the Distance Learning Program

Description F	Total Budgeted Funds	Estimated Actual Expenditures	Contributing
Providing computers and connectivity for all students to have equal access to the distance learning program	120,000	\$130,000	~
Educational software to support student remote learning	42,000	\$42,000	~
Technology for staff in order to execute the distance learning program	31,000	\$35,364	Z
Curriculum supports for student to engage with the state standards:	24,000	\$38,092	~
Special education coordinator to ensure all SpEd protocols are adhered to and students are supported in the gen. Ed setting	81,000	\$81,000	Z
Special education speech therapist supports	34,000	\$34,000	~
Parent support through College Success Services	31,000	\$20,757	z
Partnership with Loyola Marymount University IDEAL institute (LMU-IDEAL) supports Distance learning efforts with on-going PD	53,000	\$21,113	~
On-going PD's and conferences to ensure the staff are utilizing best practices	55,000	\$23,209	z
Maintain a climate and culture that promotes student learning	33,000	\$33,000	z

Special education Teacher assistant support of the teachers during distance learning 208,000 \$120,000
Culture and climate supports 20,000 \$20,000

program and what was implemented and/or expended on the actions A description of any substantive differences between the planned actions and/or budgeted expenditures for the distance learning

needed to transition to 100% distance learning, but they did not need the additional professional development resources professional development was not necessary. We budgeted in excess because we wanted to ensure our teachers had the support they All expenses and budgeted expenditures for distance learning have been implemented, except the amount budgeted for ongoing

Analysis of the Distance Learning Program

2020-21 school year, as applicable: Continuity of Instruction, Access to Devices and Connectivity, Pupil Participation and Progress A description of the successes and challenges in implementing each of the following elements of the distance learning program in the Distance Learning Professional Development, Staff Roles and Responsibilities, and Support for Pupils with Unique Needs

and parents through Clever, Google classroom, and Parent Square. All families who have requested access to technology through our virtual activities to remain engaged in learning during distance learning. Teachers communicate regularly and check in with students blended learning have allowed us to maintain student participation and monitor progress through distance learning participate in virtual learning. Our existing educational technology programs and partnership with LMU-IDEAL for implementation of needed a device for distance learning. We have distributed 80 hotspots for families who indicated they lacked ample internet service to technology needs survey have received it. We have distributed over 400 Chromebooks to students and parents who indicated they Clever for ongoing instruction or utilize teacher developed offline materials. Students have access to digital materials and participate in through a blended model with the use of the LMS Clever and individualized online and offline instructional materials. Students log into We were able to ensure continuity of instruction for students who have attended virtual classes regularly. Instruction has been delivered

ensure that both the asynchronous and synchronous portions of the day provide students with a balanced school year. Student management system, in addition to their grade books, in danger of failure notices, and report cards. Teachers work collaboratively to attendance is taken daily via Powerschool and assignments are submitted and graded via the Google Classroom LMS. formative and summative assessment. Documentation and recording of student progress are accomplished using the teacher's learning Teachers monitor and document student engagement and progress on assignments and provide feedback to students based on both

through break-out room small group support and classroom/student observations followed by individualized support. emotional needs of their students. The teacher assistants, special education teacher assistants, and school therapist have been monitors, computer stands, green screen, white boards and markers, as needed. They continue to meet the academic and social virtual professional development workshops, a computer and/or iPad. Some have been provided document cameras, microphones, instrumental in ensuring students receive the additional academic or social-emotional support they need during this challenging time Our teachers are doing a great job navigating this new teaching and learning landscape. All teachers have been provided a variety of

give students a head start at understanding the concepts. goals. We have instituted a Friday small group intervention class where we frontload material that will be taught the following week to modifications required by the IEP's. IEP meetings have continued in a virtual format to report on student progress and update student Our English Learners have continued to receive designated ELD and students with disabilities have received all accommodations or

and parents have told us they appreciate the work we are doing to communicate and support the student body as a whole, and the We have successfully communicated with our parents and other stakeholders about how we are adapting as circumstances require needs of specific groups. Monthly meetings have continued in a virtual format and parents know that if they want to connect, they will

Pupil Learning Loss

Actions Related to the Pupil Learning Loss

Summer school stipends to offer intervention and enrichments 144,000	Stipends for teachers and tutors offering acceleration and intervention 50,000	Educational software 8,000	Description Total Budgeted Funds
\$159,333	\$50,000	\$7,866	Estimated Actual Expenditures
~	~	~	Contributing

Inclusion coordinator stipend 10,000 \$10,000 Y	Math intervention instructors	80,000	\$80,000	~
	Inclusion coordinator stipend	10,000	\$10,000	~

A description of any substantive differences between the planned actions and/or budgeted expenditures for addressing pupil learning loss and what was implemented and/or expended on the actions

All actions implemented

Analysis of Pupil Learning Loss

A description of the successes and challenges in addressing Pupil Learning Loss in the 2020-21 school year and an analysis of the effectiveness of the efforts to address Pupil Learning Loss to date.

they are truly attempting to do their best. same is true for monitoring progress with Imagine Math or Achieve 3000. Since they are not sitting in front of us, we cannot be sure doing well on the assessment because they are disengaged while taking an unfamiliar assessment or if they are truly struggling. The Math to monitor growth/learning loss, but implementation in a virtual format has been challenging. We are not sure if a child is not We do not have data for the students who are not attending regularly. We purchased the NWEA MAP assessments for Reading and The biggest challenge in addressing pupil learning loss has been the lack of adequate, reliable data on student growth or learning loss.

classroom grades and in Illuminate assessment data. The challenge is getting the students to attend the available intervention Students who are participating in Friday interventions (primarily previewing content for the following week) show an increase in

Analysis of Mental Health and Social and Emotional Well-Being

A description of the successes and challenges in monitoring and supporting mental health and social and emotional well-being in the 2020-21 school year

school year with regular student, family, and staff surveys, monthly staff tool kits, wellness Parent meetings and newsletters, wellness We have been successful at monitoring and supporting mental health and social and emotional well-being of pupils and staff during the

resources for students, families, and staff provided based on survey responses, and social emotional learning lessons for students through the Technology Enhanced Arts Learning(TEAL) and PQ in your PJ's curriculum. Our staff has had access to the Holman group for mental health support during this difficult time

Analysis of Pupil and Family Engagement and Outreach

A description of the successes and challenges in implementing pupil and family engagement and outreach in the 2020-21 school year.

continued to have monthly family meetings on a variety of topics and our weekly Cafecitos, where parents can raise questions or 20-21 school year. We use Parent Square and Schoolmint to send out regular communications in Spanish and English. We have We have been successful at maintaining communication and engagement with the majority of our families and students during the

are successful at providing the necessary supports to get these students back in school regularly. attending regularly. After 3 days of absence, our office staff will phone/email/text and then attempt a home visit to re-engage the family These efforts have not been successful with these 60 chronically absent students so far. We will continue our outreach efforts until we Out of 460 students, there are about 400 students attending regularly. We are very concerned about those students who are not

Analysis of School Nutrition

A description of the successes and challenges in providing school nutrition in the 2020-21 school year.

opportunity to pick up pre-packaged meals for the entire week. This method cuts down on the amount of times a family member has to recorded to determine eligibility. All families in need are able to receive a school lunch. leave the house to pick up meals. The meals are available for pick up from our yard. Student names and lunch ID are scanned and CCCS has a contract with Revolution Foods to provide nutritious meals to our students. During distance learning families have the

Additional Actions and Plan Requirements

Additional Actions to Implement the Learning Continuity Plan

Section	Description	Total Budgeted Funds	Estimated Actual Expenditure s	Contributin g
Mental Health	School therapist provides on-going counseling for students and families needing mental health supports	60,000	\$60,000	Y
School Nutrition	Lunch program to provide a nutrition lunch to our student population	102,000	\$36,568	Υ
Family outreach and engagement	The use of our communication tools to consistently keep our community involved and knowledgeable as to what is going on school-wide and in specific classes	13,000	\$1,500	~

requirements and what was implemented and expended on the actions A description of any substantive differences between the planned actions and budgeted expenditures for the additional plan

All actions implemented. School nutrition programs had fewer unreimbursed expenses than initially anticipated

Overall Analysis

An explanation of how lessons learned from implementing in-person and distance learning programs in 2020-21 have informed the development of goals and actions in the 2021–24 LCAP.

details due to the pandemic, but based on the data from this year we plan to continue implementing our model and pursuing the goals set for next year, knowing we will need to be responsive as changes are required. on blended learning, academic Intervention, teacher development and PBIS, Social Emotional Learning, and mental health support We have adapted our program so that we can successfully pivot between in-person, partial, and full remote if needed. Our emphases have been critical during this year and will continue going forward. At this point, it is difficult to plan our calendar, schedules, and other

unique needs An explanation of how pupil learning loss continues to be assessed and addressed in the 2021–24 LCAP, especially for pupils with

the system of assessment, data analysis and intervention that we implemented during 20-21. We have also incorporated plans for summer school offerings into our plan as an additional support. We will continue our assessment system and additional distance learning components as needed in the coming years. We will maintain

services requirement. meeting the increased or improved services requirement and the actions or services implemented to meet the increased or improved A description of any substantive differences between the description of the actions or services identified as contributing towards

teacher to student ratio, and to provide admin support for family engagement. program costs). Remaining supplemental/concentration funds were used to support staffing of teachers and aides to maintain a low Education funds (SPED speech therapist, and SPED TA support of teachers during distance learning), and Nutrition funding (lunch hardware and software, College Success Services, LMU IDEAL Institute, summer school stipends and math intervention), Special Some actions initially planned to be paid for out of supplemental/concentration funds were funded by COVID relief funds(additiona

Attendance Plan Overall Analysis of the 2019-20 LCAP and the 2020-21 Learning Continuity and

A description of how the analysis and reflection on student outcomes in the 2019-20 LCAP and 2020-21 Learning Continuity and Attendance Plan have informed the development of the 21-22 through 23-24 LCAP

and adaptations in the 21-24 plan. The pandemic caused unprecedented challenges for students, staff, and families. The changes personalization, and academic supports around additional SEL and mental health supports and the attention to measuring and addressing learning loss through assessments mean that we are equipped with additional strategies to address those needs. We plan to carry into the 21-24 plan the capabilities made to be able to do more in meeting families' basic needs and to be capable of functioning in the remote format as needed now Attendance Plan have been informative as to the enduring benefits of the Century instructional model and have also led to innovations The analysis and reflection on the implementation and outcomes of the 19-20 LCAP and those of the 20-21 Learning Continuity and

Instructions: Introduction

the Annual Update will be completed using the LCAP template and expenditure tables adopted by the State Board of Education. Learning Continuity and Attendance Plan must be completed as part of the development of the 2021-22 LCAP. In subsequent years, The Annual Update Template for the 2019-20 Local Control and Accountability Plan (LCAP) and the Annual Update for the 2020–21

California Department of Education's (CDE's) Local Agency Systems Support Office by phone at 916-319-0809 or by email at For additional questions or technical assistance related to the completion of the LCAP template, please contact the local COE, or the lcff@cde.ca.gov

Year Instructions: Annual Update for the 2019–20 Local Control and Accountability Plan

Annual Update

Duplicate the Goal, Annual Measurable Outcomes, Actions / Services and Analysis tables as needed verbatim from the approved 2019-20 Local Control and Accountability Plan (LCAP). Minor typographical errors may be corrected The planned goals, state and/or local priorities, expected outcomes, actions/services, and budgeted expenditures must be copied

Annual Measurable Outcomes

the goal, specify the metric used and the actual measurable outcome for that metric. outcomes identified in 2019-20 for the goal. If an actual measurable outcome is not available due to the impact of COVID-19 provide a brief explanation of why the actual measurable outcome is not available. If an alternative metric was used to measure progress towards For each goal in 2019-20, identify and review the actual measurable outcomes as compared to the expected annual measurable

Actions/Services

the actual expenditures to implement the actions/services Identify the planned Actions/Services, the budgeted expenditures to implement these actions toward achieving the described goal and

Goal Analysis

Using available state and local data and input from parents, students, teachers, and other stakeholders, respond to the prompts as instructed.

If funds budgeted for Actions/Services that were not implemented were expended on other actions and services through the end of the school year, describe how the funds were used to support students, including low-income, English learner, or foster youth

- students, families, teachers and staff. This description may include a description of actions/services implemented to mitigate the impact of COVID-19 that were not part of the 2019-20 LCAP.
- encouraged to include a description of the overall effectiveness of the actions/services to achieve the goal actions/services were not implemented due to the impact of COVID-19, as applicable. To the extent practicable, LEAs are Describe the overall successes and challenges in implementing the actions/services. As part of the description, specify which

Instructions: Annual Update for the 2020–21 Learning Continuity and Attendance Plan

Annual Update

Plan. Minor typographical errors may be corrected The action descriptions and budgeted expenditures must be copied verbatim from the 2020-21 Learning Continuity and Attendance

Actions Related to In-Person Instructional Offerings

- In the table, identify the planned actions and the budgeted expenditures to implement actions related to in-person instruction and the estimated actual expenditures to implement the actions. Add additional rows to the table as needed
- Describe any substantive differences between the planned actions and/or budgeted expenditures for in-person instruction and what was implemented and/or expended on the actions, as applicable

Analysis of In-Person Instructional Offerings

Using available state and/or local data and feedback from stakeholders, including parents, students, teachers and staff, describe in-person instruction was not provided to any students in 2020-21, please state as such. the successes and challenges experienced in implementing in-person instruction in the 2020-21 school year, as applicable. If

Actions Related to the Distance Learning Program

- In the table, identify the planned actions and the budgeted expenditures to implement actions related to the distance learning program and the estimated actual expenditures to implement the actions. Add additional rows to the table as needed
- Describe any substantive differences between the planned actions and/or budgeted expenditures for the distance learning program and what was implemented and/or expended on the actions, as applicable

Analysis of the Distance Learning Program

- areas, as applicable: the successes and challenges experienced in implementing distance learning in the 2020-21 school year in each of the following Using available state and/or local data and feedback from stakeholders, including parents, students, teachers and staff, describe
- Continuity of Instruction,
- Access to Devices and Connectivity,
- Pupil Participation and Progress,
- Distance Learning Professional Development,
- Staff Roles and Responsibilities, and
- 0 Supports for Pupils with Unique Needs, including English learners, pupils with exceptional needs served across the full continuum of placements, pupils in foster care, and pupils who are experiencing homelessness

date. If distance learning was not provided to any students in 2020-21, please state as such. To the extent practicable, LEAs are encouraged to include an analysis of the effectiveness of the distance learning program to

Actions Related to Pupil Learning Loss

- In the table, identify the planned actions and the budgeted expenditures to implement actions related to addressing pupil learning loss and the estimated actual expenditures to implement the actions. Add additional rows to the table as needed
- Describe any substantive differences between the planned actions and/or budgeted expenditures for addressing pupil learning loss and what was implemented and/or expended on the actions, as applicable.

Analysis of Pupil Learning Loss

as applicable are English learners; low-income; foster youth; pupils with exceptional needs; and pupils who are experiencing homelessness, extent practicable, include an analysis of the effectiveness of the efforts to address pupil learning loss, including for pupils who the successes and challenges experienced in addressing Pupil Learning Loss in the 2020-21 school year, as applicable. To the Using available state and/or local data and feedback from stakeholders, including parents, students, teachers and staff, describe

Analysis of Mental Health and Social and Emotional Well-Being

both pupils and staff during the 2020-21 school year, as applicable Using available state and/or local data and feedback from stakeholders, including parents, students, teachers and staff, describe the successes and challenges experienced in monitoring and supporting Mental Health and Social and Emotional Well-Being of

Analysis of Pupil and Family Engagement and Outreach

instruction, as applicable Using available state and/or local data and feedback from stakeholders, including parents, students, teachers and staff, describe pupils and their parents or guardians when pupils were not meeting compulsory education requirements or engaging in tiered reengagement strategies for pupils who were absent from distance learning and the efforts of the LEA in reaching out to the successes and challenges related to pupil engagement and outreach during the 2020-21 school year, including implementing

Analysis of School Nutrition

Using available state and/or local data and feedback from stakeholders, including parents, students, teachers and staff, describe year, whether participating in in-person instruction or distance learning, as applicable the successes and challenges experienced in providing nutritionally adequate meals for all pupils during the 2020-21 school

Analysis of Additional Actions to Implement the Learning Continuity Plan

- actual expenditures to implement the actions, as applicable. Add additional rows to the table as needed In the table, identify the section, the planned actions and the budgeted expenditures for the additional actions and the estimated
- implement the learning continuity plan and what was implemented and/or expended on the actions, as applicable Describe any substantive differences between the planned actions and/or budgeted expenditures for the additional actions to

Overall Analysis of the 2020-21 Learning Continuity and Attendance Plan

The Overall Analysis prompts are to be responded to only once, following an analysis of the Learning Continuity and Attendance Plan.

- Provide an explanation of how the lessons learned from implementing in-person and distance learning programs in 2020-21 have informed the development of goals and actions in the 2021-24 LCAP.
- As part of this analysis, LEAs are encouraged to consider how their ongoing response to the COVID-19 pandemic has learning, monitoring and supporting mental health and social-emotional well-being and engaging pupils and families informed the development of goals and actions in the 2021–24 LCAP, such as health and safety considerations, distance

- continuum of placements, pupils in foster care, and pupils who are experiencing homelessness). pupils with unique needs (including low income students, English learners, pupils with disabilities served across the full Provide an explanation of how pupil learning loss continues to be assessed and addressed in the 2021–24 LCAP, especially for
- Describe any substantive differences between the actions and/or services identified as contributing towards meeting the increased or improved services requirement, pursuant to California Code of Regulations, Title 5 (5 CCR) Section 15496, and the actions and/or services that the LEA implemented to meet the increased or improved services requirement. If the LEA has provided a description of substantive differences to actions and/or services identified as contributing towards meeting the Additional Actions sections of the Annual Update the LEA is not required to include those descriptions as part of this description. increased or improved services requirement within the In-Person Instruction, Distance Learning Program, Learning Loss, or

Attendance Plan Overall Analysis of the 2019-20 LCAP and the 2020-21 Learning Continuity and

Learning Continuity and Attendance Plan. The Overall Analysis prompt is to be responded to only once, following the analysis of both the 2019-20 LCAP and the 2020-2

Describe how the analysis and reflection related to student outcomes in the 2019-20 LCAP and 2020-21 Learning Continuity and Attendance Plan have informed the development of the 21-22 through 23-24 LCAP, as applicable

California Department of Education January 2021

Local Control and Accountability Plan

The instructions for completing the Local Control and Accountability Plan (LCAP) follow the template.

Local Educational Agency (LEA) Name	Contact Name and Title	Email and Phone
Century Community Charter School	Dana Means, Principal	dmeans@centurycharter.org 310-412-2286

Plan Summary 2021-2022

General Information

A description of the LEA, its schools, and its students

Inglewood is an urban city in the county of Los Angeles. Its residents are 44.6% African American and 49.2% Hispanic. School District. We are the home of the Bears. CCCS is located in Inglewood, California. Now home of the Los Angeles Rams and Chargers Century Community Charter School (CCCS) is an independent charter school serving 6th through 8th grade students, chartered by Lennox

in secondary and post-secondary education. driven to operate a school that will significantly outperform other public schools in the surrounding areas in preparing our students to succeed multi-cultural, student-centered environment in which the targeted students will be held to high academic and behavioral standards. CCCS is global society. Century Community Charter School (CCCS) enables students to become self-motivated, lifelong learners by providing a sixth grade. Our students will be empowered with the ability to read, write, speak and calculate with clarity in order to excel in a 21st century students a safe, secure, and positive learning environment that facilitates the growth and development of urban students beginning with the standards addressed. We are a Positive Behavior Intervention and Support (PBIS) school. Our Mission is to provide middle school-aged CCCS is a common core standards driven project based learning community. All of our teachers design their own curriculum based on the

Approximately 87% of CCSC's students identify as being Hispanic or Latino, 3% as African American. addition, about 34 (7.6%) students qualify for special education services. The LCFF Unduplicated percentage is approximately 75%. Reduced Lunch; 102 (21.9%) students are English Learners; and 189 (42%) students are Re-designated Fluent English Proficient. In In 2019-20, CCCS is serving 448 students with diverse needs and backgrounds: approximately 381 (87.3%) students qualify for Free

meet the ESSA Requirements in alignment with the LCAP and other federal, state and local programs. The plans included in the LCAP Community Charter School which is the Schoolwide Program; herein referred to as the LCAP. The Charter School's plan is to effectively The purpose of this Local Control Accountability Plan (LCAP) is to address the School Plan for Student Achievement (SPSA) for Century

verifiable state data and well as local performance data used to measure student outcomes as evidenced in the annual update portion of the achievement. The Charter School completed a comprehensive needs assessment of the entire school which included an analysis of Charter School will have a culture and climate that is positive and promotes positive student behavior, attendance, and student academic their child's education and develop and maintain healthy communication with their child and school's community; Century Community standards-based instruction that keeps students engaged through data driven, differentiated lessons; Families will be active participants in speak and calculate with clarity in order to excel in a 21st century global society; Century Charter School's teachers will provide address these requirements compliant to include focusing on three goals: Our students will be empowered with the ability to read, write, LCAP to address those areas of opportunity. for the students and groups of students who are not achieving standard mastery and to identify strategies which will be implemented in the LCAP. The needs assessment process included meeting parents, classified staff, teachers and administrators to identify areas of opportunity

students with disabilities, and English Learners. This student achievement data and student demographic data will be used as a basis for demographic data to include the significant subgroups of Latino, Black or African American, White, socioeconomically disadvantaged include SBAC, ELPAC, and interim assessment data such as NWEA MAP, cumulative assessments, and attendance and student workshops. The decisions will take into account the needs of Century Community Charter School based on student achievement data to services. The teachers, staff and administrators actively participate in the decision making process throughout the year and during LCAP the spring. The teachers, staff, students and parents also participate in an annual survey which provides feedback on the goals and improvements with Title funds as part of the School Plan included in the LCAP conversations at the meeting in the fall and at the meeting in equal to the number of total staff members. The council will discuss academic performance, supplemental services and areas to make process. Parents, classified staff, certificated staff and an administrator will make up the council. The number of parents will exceed or be established goals will include discussing the actions and services with the use of supplemental funds at the school level through the Parent The identification of the process for evaluating and monitoring the implementation of the LCAP and the progress toward accomplishing the making decisions about the use of supplemental federal funds and the development of policies on basic core services Advisory Council which will include parents of English Learners. The Parent Advisory Council will meet four times per year to inform the

meeting the State academic standards strategies that provide opportunities for all children, methods and instructional strategies, and particular focus on students at risk of not Each goal includes actions and services that address the needs of all students and significant subgroups which include evidence-based

Reflections: Successes

A description of successes and/or progress based on a review of the California School Dashboard (Dashboard) and local data

collaboration achieved by our parents and staff in providing critical feedback and contributing to the ongoing planning required throughout the when necessary, and to meet the increased needs of our students. We are proud of the consistent stakeholder engagement and close worked together to respond and adapt to the circumstances of the pandemic in order to continue to fully implement our program, remotely suspensions prior to the school closure, in alignment with our targets. We are immensely proud of our staff, students, and families, who all activities. We therefore have less data available to measure and celebrate progress by. We maintained high attendance and low This plan was developed during the COVID-19 pandemic which caused school closures and disrupted state testing and local assessment

student supports inspired by necessity that may continue to be beneficial for our community. bring forward the confidence that we can do so when needed and also continue to utilize digital tools, programmatic components, and past year and prior year. We are proud of how we were able to translate our model when needed for remote learning, and we will be able to

Reflections: Identified Need

performance and significant performance gaps among student groups on Dashboard indicators, and any steps taken to address those areas A description of any areas that need significant improvement based on a review of Dashboard and local data, including any areas of low

monitor their progress through assessment data. will implement comprehensive English Language Development to ensure that English learners are supported in their learning and will standards-based instruction in ELA and Math and utilize assessments to monitor progress and differentiate instruction and intervention. We needs in ELA and Math achievement, especially for our students with disabilities, as well as English Learner Progress. We will implement related to those state indicators. Based on local data from Achieve 3000, Imagine Math, and Illuminate assessments we have identified The 2020 CA Dashboard was not produced due to lack of data in the midst of the pandemic, and therefore we are unable to identify needs

can provide necessary supports to ensure their child's regular school attendance numerous phone, text, email, and in-person outreach attempts. We will continue to provide outreach to these families to determine how we We also have about 20 students at each grade level who have been chronically absent since school closed in March, 2020 despite

LCAP Highlights

A brief overview of the LCAP, including any key features that should be emphasized

actions undertaken to address the varied academic and social-emotional needs of our students The 2021-24 LCAP provides our three-year plan for continued improvement and development. In 2021-22 we will continue the specific

a comprehensive SPED program for our students with IEPs. classrooms and to inform our system of intervention. We will provide systemic English Language Development for our English learners and program in conjunction with a comprehensive assessment system. We will use the results of assessments to differentiate instruction within global society. In terms of student achievement (Goal 1), we will continue providing a comprehensive standards-aligned instructional GOAL 1: Our students will be empowered with the ability to read, write, speak and calculate with clarity in order to excel in a 21st century

model, including specific support for new teachers, external conferences, and a comprehensive system of teacher observation and coaching differentiated lessons. Teachers will be supported (Goal 2) through professional development to implement our curriculum and instructional GOAL 2: Century Charter School's teachers will provide standards-based instruction that keeps students engaged through data driven.

informed, including ParentSquare, our website, newsletters, a Parent Handbook, and School Mint classes, specific supports for parents of English Learners and students participating in Special Education, Family Nights, Cafecitos workshops, trainings, and opportunities for input. These opportunities include College workshops, Parent Leadership Institute, Literacy school's community. Families will be supported to participate actively in the life of the school and their child's education through frequent Technology training, High School Nights, and Wellness Workshops. We will use multiple methods of communication to keep parents GOAL 3: Families will be active participants in their child's education and develop and maintain healthy communication with their child and

supported in Social Emotional Learning as well as supportive practices in behavior, attendance, and student activities as well as a clean and safe environment. We implement school spirit traditions and student activities, as well as a comprehensive Positive Behavior Supports and attendance, and student academic achievement. In terms of our work to maintain a positive culture and climate (Goal 4), students are Intervention program schoolwide. We incorporate mental health supports into our program. GOAL 4: Century Community Charter School will have a culture and climate that is positive and promotes positive student behavior,

Stakeholder Engagement

A summary of the stakeholder process and how the stakeholder engagement was considered before finalizing the LCAP

- agenda posting. Virtual meetings conducted via video conference had telephone call-in access. We provided translation as needed opportunity for public comment. We promoted parent participation in public meetings and public hearings through emails, website and throughout the year to reflect on data and provide input on plan development. Our board meets monthly as a public hearing with the The School Site Council is composed of parents and staff. The SSC and English Learner Advisory Council (ELAC) met monthly
- well as through Parent Square and responses to notifications and surveys we provided Parents provided feedback during the above opportunities as well as Mental Health, Special Education, and general parent meetings, as
- discussions Teachers, administrators, and other school personnel provided feedback during regular staff meetings, surveys, and groupme app
- Students surveyed regarding their experience, perspectives, and needs

A summary of the feedback provided by specific stakeholder groups

Parents

feel their children are safe and the staff cares about the students, although they feel there are too many rules Parents appreciate the open communication and the variety of ways they are kept informed. They love the small school atmosphere, as they

Teachers/School Staff/Administrators

They feel supported and appreciate the family atmosphere and opportunities for leadership

Students

They feel they are cared for by the staff and appreciate the fun activities, but feel there are too many rules

A description of the aspects of the LCAP that were influenced by specific stakeholder input

Parents

Parent involvement ideas for new opportunities, additional student activities, and student support services added

Teachers/Other Staff

Ensure we have up to date curriculum and instructional materials and continue to provide a positive school culture and a safe school climate.

Students

students. Continue to provide a positive school culture and a safe school climate. Continue to refine intervention models to best meet the needs of our

Goals and Actions

Goal 1

Goal #	Description
-	Our students will be empowered with the ability to read, write, speak and calculate with clarity in order to excel in a 21st
	century global society.

An explanation of why the LEA has developed this goal.

We hold our students to high academic standards in order to prepare them to excel in a 21st century global society. We are proud of how much our students have grown, and we have much work to do to continue this growth. In 2018-19 2018-19 SBAC 45.2% of our students met or exceeded ELA standards on the SBAC, and 17.4% of our students met or exceeded Math standards on the SBAC.

Measuring and Reporting Results

grade level 6th grade: 87%
[Insert outcome here]
[Insert outcome here]
[Insert outcome here]
>90% All grades

NWEA MAP Reading, Math and Language assessment to track growth- % meeting growth targets	SBAC Math: % students meeting/exceeding standard on SBAC for all students and each statistically significant subgroup	statistically significant subgroup
Math 6th grade: 212.8 (43% met projection) 7th grade: 221.5 (60% met projection) 8th grade: 223.2 (51% met projection) Reading 6th grade: 207.8 (42% met projection) 7th grade: 211.3 (45% met projection) 8th grade: 215.2 (45% met projection)	2018-19 CAASPP % Meeting/Exceeding Math Standards: All students: 17.4 SED: 16.2 EL: 4.1 SWD: 5.6 Black or African American: 17.4 Hispanic/Latino: 17.6	All students: 45.2 SED: 44 EL: 25.3 SWD: 13.9 Black or African American: 43.5 Hispanic/Latino: 46.5
2% projection growth per year	% Meeting/Exceeding Math Standards: All students: 37 SED: 36.2 EL: 24 SWD: 25 Black or African American: 37 Hispanic/Latino: 37	SED: 64 EL: 45 SWD: 33 Black or African American: 63 Hispanic/Latino: 66

		7th grade: 195.1 (46% met projection)	
		6th grade: 199.3 (33% met projection)	
		Reading	
		8th grade: 216.1 (55% met projection)	
		7th grade: 202.5 (73% met projection)	
per year		6th grade: 193.8 (0% met projection)	and Math as measured by NWEA MAP
2% projection growth		Math	SPED growth in ELA
95%		2019-20: 100% of 8th grade students participating in graduation ceremony (numbers skewed due to COVID-19)	% of 8 th graders participating in graduation ceremony (completed with 2.0 GPA and no more than 1 D, no F's, and no U's)
70%		2019 Dashboard: 47.4% improved	% of ELs improving on ELPAC (ELPI)
15%		2019-20: 12.2%	EL reclassification rate
+100 Lexile		2019-20: Overall student gain of +53 Lexile points	Achieve 3000 Lexile growth: growth of Lexile of students by end of year
		8th grade: 214.2 (38% met projection)	
		eth grade: 207.8 (38% met projection) 7th grade: 211.2 (44% met projection)	
		Language	

8th grade: 202.5 (25% met projection)
5 (25%

	met projection) Language 6th grade: 193.0 (67% met projection) 7th grade: 199.4 (42%			
	7th grade: 199.4 (42% met projection) 8th grade: 208.5 (33% met projection)	% %		
Actions	S			
Action #	Title	Description	Total Funds	Contributi ng
_	Blended Learning	CCCS will utilize a blended learning model that integrates technology with sound teaching that keeps all students engaged through data driven, differentiated instruction such as Achieve 3000, Imagine Math, and IXL. Teachers will utilize additional education technology platforms and resources to maximize instructional time such as Google Classroom, Brain Pop, Desmos, Ed Puzzle, Flipgrid, Flocabulary, Illuminate, Pear Deck, Legends of Learning, Mangahigh, Moby Max, Nearpod, Newsela, and Padlet.	\$787,071	Z
20	Academic Intervention	Two math intervention classes are provided for 6th and 7th graders on the verge of CAASPP proficiency during the school day in place of an elective using MAP Accelerator and Imagine Math to both review previous math content and preview upcoming content. Our CAASPP coordinator manages CAASPP testing and uses the results to place students in math intervention as needed.	\$205,496	~
ω	Curriculum & Instruction	CCCS will provide all students high quality standards-aligned curriculum materials. • Eureka Math • History Alive	\$39,012	~

6	ΟΊ	4	
English Language Development	Summer Enrichment Program	Technology	
CCSS will ensure all English Learners receive high quality English Language Development so that they can progress on the ELPAC and reclassify as fluent English Proficient. • All teachers implement Integrated ELD and a specific time in the school day allocated for teachers to provide Designated ELD. • "Crash Course" for EL students in the summer to aid in reclassification efforts	CCCS offers summer programs to provide enrichment offerings for all students and academic support for those who are struggling in ELA and/or Math. • One week Bridge Program for new and returning students i. New students attend 3 hours daily ii. Returning students attend 1 hour daily • The 4-week summer program is offered to all students at CCCS, offers small class sizes and a shorter day. Students choose up to 3 classes. Students who qualify for intervention have one academic class and two enrichment. Summer stipend for current staff. The following courses were offered: i. SEL/Skills Development ii. SEL/Social Justice iii. Art iv. Photography v. Readers Theater vi. Math Everyday Math Everywhere (MEME) viii. Book Club ix. Leadership/Wellness	Every classroom will have the necessary technology and technological support (IT Coordinator) to prepare every student for the 21 st century. This will assist in activating students' ability to access information and prepare for college and careers. <i>This includes Chromebooks and internet hotspots during distance learning</i> .	 NGSS standards-based, project-based, hands on learning opportunities to engage students. Novels for each student to keep for interactive project-based, standards-aligned ELA units.
\$28,000	\$248,500	\$83,016	
~	Z	z	

Ø	œ	7	
Broad Course of Study	Special Education	Graduation	
 CCCS provides all students a broad course of study: 6th Choral music 7th musical theater 8th Art or Leadership Health and Physical Education class: Block schedule 40 minutes focus health with nutrition/bullying/sex education and the remaining 60 minutes for physical education. 	 SPED Coordinator (RSP teacher) will oversee all IEPs, ensure compliance, align goals with general education curriculum, attend trainings, and run meetings 5 Teacher assistants assigned to the SPED cohort and they follow each of those students to ensure support in general ed classes, 2 SPED instructional aides in Special education classroom, RSP teacher, Edlogical for speech and language services and occupation therapy as needed. 	 Graduation ceremony for 8th grade students who meet expectations Grade level chairs will prepare students for the expectations for graduation and conduct meetings with student-led groups 8th grade leadership class to lead the "charge" for all 8th graders to get involved in their own success 8th grade ELA class embeds college and career readiness and life skills in curriculum near the end of the school year. 	 Teacher PD about ELD standards, including classroom strategies to assist students with areas of deficit and develop necessary skills to demonstrate language proficiency EL Coordinator tracks EL progress in Illuminate, provides PD for teachers on ELD strategies, and coordinates assistant to administer ELPAC
\$125,400	\$317,340	\$22,404	
~	z	z	

Goal Analysis [LCAP Year]

An analysis of how this goal was carried out in the previous year.

A description of any substantive differences in planned actions and actual implementation of these actions.

[Respond here]

An explanation of material differences between Budgeted Expenditures and Estimated Actual Expenditures. [Respond here]

An explanation of how effective the specific actions were in making progress toward the goal.

[Respond here]

on prior practice. A description of any changes made to the planned goal, metrics, desired outcomes, or actions for the coming year that resulted from reflections

[Respond here]

A report of the Estimated Actual Expenditures for last year's actions may be found in the Annual Update Expenditures Table.

Goal 2

Century Charter School's teachers will provide standards-based instruction that keeps students engaged through data

An explanation of why the LEA has developed this goal.

develop much of their own curriculum, it is important they are provided appropriate support to ensure standards alignment. Teacher development is a crucial component of providing a high quality standards-based instructional program. Since Century's teachers

Measuring and Reporting Results

% of students with access to their own copies of standards-aligned instructional materials	% of teachers credentialed & properly assigned	Metric
100%	2019-20: Fully credentialed 67%	Baseline
[Insert outcome here]	[Insert outcome here]	Year 1 Outcome
[Insert outcome here]	[Insert outcome here]	Year 2 Outcome
[Insert outcome here]	[Insert outcome here]	Year 3 Outcome
100%	100%	Desired Outcome for 2023–24

thly nit plan n the uction and ensure NGSS, D	r evaluations: % lers evaluated ld observed 3x nester	Teacher survey: % of teachers who report they have been appropriately trained & are confident teaching the CCSS, inputting data, scoring standards-based grading
2020-21: 100%	2020-21: 100%	2019-20: 98%
		[Insert outcome here]
		[Insert outcome here]
		[Insert outcome here]
100%	100%	100%

Actions

N	_	Action #
Professional Development	New Teacher Support and Credentialing	Title
Professional Development ■ External Conferences will enable educators to develop more effective practices, knowledge and skills needs to address students' major learning challenges as well as strengthen their performance levels	 New Teacher Support and Credentialing New Teacher induction meeting (Insight training) from Dean of Instruction and Curriculum (stipend) Beginning Teacher Support Induction and Administrative Credential Clearance (through LACOE) (BTSA Coordinator stipend) Maintaining records for teacher programs 	Description
\$61,539	\$27,000	Total Funds
~	Z	Contributi ng

4	ω	
Data Team	Teacher Observation and Coaching	
• •	•	•
Team to receive and decipher student data to determine student progress in ELA/Math and Science 4 staff members who hold teachers accountable for using data to inform lesson planning (stipends)	Dean of Curriculum and Instruction will utilize the observation tool "Swivel" for real-time observation without the intrusion of another adult. This allows for video footage to be collected and reviewed to enhance best practices. (partnership with LMU-IDEAL Institute) <i>iDeal team at LMU will continue to support and focus on blended learning through distance learning.</i> (Budgeted) Department chairs will provide feedback to teachers to ensure all departments are teaching the standards-based curriculum. (Stipends)	Dean of C&I designs scope and sequence based on areas of need from MAP data. Workshops to support project-based learning, collaboration, strong classroom culture, etc. (Dean of C&I), PLC's, Grade and department level collaboration
\$20,000	\$144,624	
~	~	

Goal Analysis [LCAP Year]

An analysis of how this goal was carried out in the previous year.

A description of any substantive differences in planned actions and actual implementation of these actions.

[Respond here]

An explanation of material differences between Budgeted Expenditures and Estimated Actual Expenditures.

[Respond here]

An explanation of how effective the specific actions were in making progress toward the goal.

[Respond here]

on prior practice. A description of any changes made to the planned goal, metrics, desired outcomes, or actions for the coming year that resulted from reflections

[Respond here]

A report of the Estimated Actual Expenditures for last year's actions may be found in the Annual Update Expenditures Table.

Goal 3

	ລ	Goal#
child and school's community.	Families will be active participants in their child's education and develop and maintain healthy communication with their	Description

An explanation of why the LEA has developed this goal.

currently demonstrating involvement by participating in school events and plan to increase the level of participation. Research shows family involvement impacts children's academic achievement. We are proud of the high percentages of parents who are

Measuring and Reporting Results

General Meetings: % of parents who attend at	fundraisers: % of parents participating	School-wide	Parent volunteer hours: % completed	parental input into decision making	opportunities for	parents reporting	Parent survey: % of	connectedness with CCCS community	year): 75% will report a sense of	Parent survey (2x	Metric
2019-20: 70%		2019-20: 75%	2019-20: 70%				Baseline			2019-20: 97%	Baseline
			[Insert outcome here]				[Insert outcome here]			[Insert outcome here]	Year 1 Outcome
			[Insert outcome here]				[Insert outcome here]			[Insert outcome here]	Year 2 Outcome
			[Insert outcome here]				[Insert outcome here]			[Insert outcome here]	Year 3 Outcome
80%		85%	80%				75%			95%	Desired Outcome for 2023–24

High School nights: % of 8 th grade parents participating	least 3 out of 7 meetings
2019-20: 75%	
85%	

Actions

Action #	Title	Description	Total Funds	Contributi ng
_	College Success Services	 Conduct parent workshops (2 per semester) Train the trainer parent academy (once a year) Parent Leadership Institute (once per semester) 	\$31,000	~
2	Parent Training	 Staff conducts Literacy Classes for parents to promote literacy at home. Parent Coordinator works with parents to provide information about our school and assist them in areas of need as it relates to engagement and involvement. 	\$21,120	~
ω	Supports for Parents of English Learners	Parents of English learners meet regularly to discuss their child's level of proficiency and learn about resources to assist their child with the English language.	\$5,000	~
4	Parents as Leaders (PALs)	PALs meet twice a month to collaborate in planning school activities. PALs coordinator will manage communication, arrange meetings, and assist in planning activities throughout the year.	\$5,000	~
O	Parent/Family Events	 Family Nights: Family Nights give parents the opportunity to actively participate in curricular-based activities led by teachers in those specific subject areas. Mother, Child Tea: Mothers have the amazing opportunity of spending time with their child at the annual Mother, Child Tea as they enjoy the afternoon Annual fundraisers: Bear Bounce Festival, Spring Raffle, Legacy Tiles 	\$31,673	~
ത	Parent Meetings	 Cafecitos: Parents have the opportunity to meet with the Principal during morning Cafecitos to discuss important school announcements and upcoming events. Den Parent Meetings: Meetings are held once each semester to promote Den Pride in all our families. State of the Union Parent Meeting: CCCS conducts a mid-year parent meeting to share the following with parents: 	\$102,000	~

10	9	ω	7	
Communication	High School Nights	Technology Workshops	Mental Health Team Outreach	
CCCS provides various forms of communication, including translations, to ensure all families are informed at all times i. ParentSquare ii. Newsletter iii. Website, including instructional videos for parents to support their students iv. SchoolMint v. Parent Handbook	CCCS conducts two High School Nights during semester 1 to allow 7 th & 8 th grade parents to attend informational sessions presented by various high schools.	Workshops provided to parents to assist them in navigating the technological aspects of their child's education. We teach parents how to access their child's grades, navigate our website, their teacher's Weeblies, and email their teachers.	 Wellness Workshops and Parent Meetings: Mental Health Team provided monthly workshops for parents to bring to light the importance of specific tops and strategies to develop and maintain well-being in our families. Wellness Parent Newsletters: A Wellness newsletter will go out every second Wednesday of the month. Wellness Resources for students/families, and staff on website and distributed via ParentSquare Outreach and follow-up with individual families as needed or requested Access to Holman Group for staff support 	 i. LCAP goals and progress ii. Budget information iii. School information iv. Student overall progress General Parent Meetings to address topics of interest/concern as they arise throughout the year The Special Education coordinator plans and conducts workshops for parents of students with disabilities, communicates with parents, & translates workshops. Parent Orientations conducted in August to familiarize/remind new and returning parents of our mission, expectations for all, and opportunities as we welcome them to a new school year.
\$11,000	duplicate of goal 3 action 6	duplicate of goal 3 action 6	\$2,000	
~	~	~	~	

Goal Analysis [LCAP Year]

An analysis of how this goal was carried out in the previous year.

A description of any substantive differences in planned actions and actual implementation of these actions

[Respond here]

An explanation of material differences between Budgeted Expenditures and Estimated Actual Expenditures

[Respond here]

An explanation of how effective the specific actions were in making progress toward the goal

[Respond here]

on prior practice A description of any changes made to the planned goal, metrics, desired outcomes, or actions for the coming year that resulted from reflections

[Respond here]

A report of the Estimated Actual Expenditures for last year's actions may be found in the Annual Update Expenditures Table.

Goal 4

Goal #	Description
4	Century Community Charter School will have a culture and climate that is positive and promotes positive student behavior, attendance, and student academic achievement.
An explanation of	An explanation of why the LEA has developed this goal

An explanation of why the LEA has developed this goal.

and climate actions and services. In order to maintain this positive culture, these services must continue to be provided, especially for our We have maintained high attendance and low chronic absenteeism, while decreasing our suspension rate through our positive school culture Low Income students, English Learners, Foster Youth, and students with disabilities

Measuring and Reporting Results

Suspension rate	Chronic absence rate	ADA	Parent survey: % feel school is safe		Teacher survey: % feel safe and connected to the school community	Student survey: % of students who report feeling safe, respected, sense of belonging, and have access to resources to aid in social emotional wellness	# of referrals (including BBP) per	Metric
2019-20: 1.9%	2018-19: 4.6%	2019-20: 97%	Safety: N/A for 2021 due to school closure due to the pandemic	Connectedness: Staff: 96%	Safety: N/A for 2021 due to school closure due to the pandemic	Safety: N/A for 2021 due to school closure due to the pandemic Connectedness: Families: 97% Students: 83%	N/A for 2021 due to school closure due to the pandemic	Baseline
					[Insert outcome here]	[Insert outcome here]	Baseline	Year 1 Outcome
					[Insert outcome here]	[Insert outcome here]	[Insert outcome here]	Year 2 Outcome
					[Insert outcome here]	[Insert outcome here]	[Insert outcome here]	Year 3 Outcome
<1%		97%	>85%		90%	90%	<30	Desired Outcome for 2023–24

Facilities in good 20 repair O	Expulsion Rate 0%
2020 FIT Report: Overall Good	6
Overall Good	0%

Actions

ω	N		Action #
Positive Behavior Intervention and Support and Multi Tiered Systems of Support	Den Days	Uniform and Spirit Wear	Title
 Includes school-wide intervention system (data tracker of referrals) LACOE PBIS training Tiered Re-Engagement Policy 	 Den Days (on minimum days) organized by the Pipeline Team (9 teachers stipend) Challenges between the different dens Student participation is earned Students unable to participate will go to study hall with grade level teacher providing supplemental work to assist with student achievement Monitoring student attendance and incentives Extended Days/Wednesdays focus on SEL/character curriculum 	 CCCS has a uniform and spirit wear policy for students to feel a sense of pride in self and school Full Uniform: vest with den patch, white button-down shirt, navy blue uniform pants Wednesday spirit attire: Den polos Friday Den T-shirts: earned privilege by selecting any one of the following: participation in after school enrichments, Name on the GPA board, no referrals, no uniform violations, 100% homework completion Honors: Honors polo with jeans for those with a 3.5 GPA or higher "Don't B Average" t-shirts for 3.5 and above GPA and those demonstrating improvement academically or behaviorally. 	Description
\$82,200	\$63,000	\$34,000	Total Funds
~	~	~	Contributi ng

8 Stude	7 Staff PD	6 Socia	5 Menta	4 Sport	
Student Reward Trips	OG	Social Emotional Learning	Mental Health Program	Sports and Enrichments	
s suspended due to COVID-19- will th 3.5 GPA along with teacher wer GPAs, but demonstrate	 Entire staff focuses on how to highlight strengths and weaknesses to better serve CCCS students Staff PD Retreat to reaffirm duties and commitment to the overall culture and climate of CCCS, which contributes to the overall academic success of all students completed 19-20, occurs every 2 years Andre Agassi Charter 6-12 School for Admin team to collaborate on best practices as we seek to grow at CCCS suspended due to COVID 	 SEL Curriculum Development implemented during Advisory, Workshops Advisory Friendship Club to promote inclusion & connection of SPED students with general education friends SEL lessons for students embedded into curriculum, including TEAL and PQ in your PJs during distance learning 	 School therapists: one for school-wide support and another for students with IEPs School counselor focusing on day to day discipline Intervention counselor During distance learning: Monthly Staff Took Kits with strategies to assist staff with personal wellness as well as wellness of students and families – delivered monthly 	 Athletic Director to run sports program (stipend) Better Bears Program: after school program where students receive homework assistance and tutoring (funded by ASES grant) Arts/Entrepreneurial program During distance learning: Technology Enhanced Arts Learning (TEAL) provided as enrichment on Fridays, including Visual and Performing Arts and learning activities that integrate the arts and student mental wellness 	 Attendance monitoring (Office Manager - stipend) School Counselor
\$117,222	\$135,406	\$92,016	\$85,000	\$180,559	
Z	~	~	~	Z	

9 Facilities, Health & Safety	
afety	
 Well-maintained facilities Annual update and training on Safety Plan Public Health protocols implemented 	 Raging Waters Skyzone Honduras/Galapagos scholarship Knott's Berry Farm 8th grade science trip to Astro Camp
\$393,756	
Z	

Goal Analysis [LCAP Year]

An analysis of how this goal was carried out in the previous year.

A description of any substantive differences in planned actions and actual implementation of these actions

All explanation of material differences between budgeted expenditures and estimated Actual expenditures.

[Respond here]

An explanation of how effective the specific actions were in making progress toward the goal.

[Respond here]

on prior practice. A description of any changes made to the planned goal, metrics, desired outcomes, or actions for the coming year that resulted from reflections

[Respond here]

A report of the Estimated Actual Expenditures for last year's actions may be found in the Annual Update Expenditures Table.

Increased or Improved Services for Foster Youth, English Learners, and Low-Income Students [LCAP Year]

e4 OSE 424	Services
Increased Apportionment based on the Enrollment of Foster Youth, English Learners, and	Percentage to Increase or Improve

The Budgeted Expenditures for Actions identified as Contributing may be found in the Increased or Improved Services Expenditures

Required Descriptions

meeting the goals for these students. how the needs of foster youth, English learners, and low-income students were considered first, and (2) how these actions are effective in For each action being provided to an entire school, or across the entire school district or county office of education (COE), an explanation of (1)

A- Academic Growth and Achievement

Needs, Conditions, Circumstances

capture Lexile data to learn that our students averaged 53 points of Lexile gain in 2020, exceeding our goal making progress towards English language proficiency. Although state testing was canceled due to the pandemic in 2020, we were able to groups are at Yellow level for ELA and that our Socioeconomically Disadvantaged students performed at the Orange level and English In reviewing the 2019 ELA and Math performance of our English Learners and Socioeconomically Disadvantaged students, we find that both Learners at the Red level in Math. We had low performance in 2019 on the English Learner Progress Indicator, with 47.4 % of students

Actions

comprehensive program of English Language Development to ensure that our English Learners become proficient and are able to reclassify foundation of high quality assessment data and supported by a data team for analysis and implementation. We have designed a enrichment is another way in which we will be addressing students' academic needs. The academic intervention program is built upon a improvement of teaching practice. We have also designed a math intervention support program to address student needs in math. Summer skills. Our system of teacher observation and coaching unites our staff around a common vision of instruction and helps ensure continuous appropriate technology, that allow students to learn and practice both at grade level and with personalized content to fill gaps and advance while promoting rigorous grade level instruction. We have selected a variety of curricular and instructional resources, supported by Based on a review of data, we have designed the 21-24 LCAP to implement strategies that effectively address learning gaps where needed

Academic Intervention

Curriculum and Supplies

Support for English Learners
Broad Course of Study

Professional Development
Teacher Coaching

Data Team

Expected Outcomes

throughout the year. ELA and Math (see expected outcomes in Goal 1), 100+ Lexile growth for each group, and 25 points' growth in the English Learner Progress Indicator and a slight improvement each year (1pt+) in our reclassification rate. We plan to use interim assessment data to gauge progress By implementing the identified actions, we will ensure steady growth in our academic outcomes, such as SBAC ELA and Math, English Learner Progress, Reclassification rates. Current targets aim for at least approximately 20 points growth within the next three years for both

B- Family Engagement

Needs, Conditions, Circumstances

continual parent input to inform plans students' learning, to advocate for their needs and prepare to successfully navigate the systems in high school and college. Parents of be successful, we need to provide additional communication, in languages other than English where needed, and that the school needs English Learners benefit from additional outreach to support their students in English Language Development. We also know that in order to parents of our socioeconomically disadvantaged students may benefit from additional opportunities that increase their ability to support their In order to achieve our academic growth and achievement goals, we know that parents are critical partners in the endeavor. We know that

Action

College Success Services

Parent Training

Supports for Parents of English Learners

Parents as Leaders

Family Events

Parent Meetings

Mental Health Team Outreach

Technology Workshops

High School Nights

Communication

Expected Outcomes

connectedness to school, and participation in various events and opportunities. will measure progress in our family engagement efforts by specific indicators around parent perceptions of their opportunities for input, described above. We also believe this work will support us in achieving our goals in climate and culture, described in the plan and below. We By implementing a comprehensive Family Engagement program, we hope to achieve our goals in academic growth and achievement

C- Climate and Culture

Needs, Conditions, Circumstances

reported feeling safe, respected, belonging, and having access to resources to aid in social emotional wellness, based on climate survey data. We improved greatly in this area over 2019-20, with an overall rate of 1.9% suspension and zero expulsions. In 2019-20, 83% of students In 2019, our Socioeconomically disadvantaged students had a suspension rate in the Red level, with English Learners at the Orange level

our students and remove additional barriers to learning and engagement. develop the whole child, and promote attendance and investment. Mental Health supports are also provided as a way to support the well being of as another way to motivate and celebrate effort and achievement. We also provide sports and enrichment opportunities which foster belonging, successes. We have added extensive training in Positive Behavior Intervention Supports (PBIS). We provide opportunities in student reward trips and academically. Key components of these additional efforts include uniform and spirit wear, reinforcing school culture and celebrating Based on the data, we see positive signs of the impact of our efforts to foster a positive culture and climate in support of students both holistically

Uniform & Spirit Wear

Den Days by Pipeline Team

PBIS and Attendance

Mental Health Program

Social Emotional Learning

Staff P.D. on Culture/Climate

Expected Outcomes

described above, and to maintain a low suspension rate and positive indicators that students feel safe and connected to the Century By implementing strategic actions in support of culture and climate, we hope to achieve our goals in academic growth and achievement,

chronic absenteeism (see above) Community Charter School community. We will also measure progress toward a low # of behavior referrals, high attendance, and low

A description of how services for foster youth, English learners, and low-income students are being increased or improved by the percentage required

students by devoting staff time to the analysis of assessment data and support of schoolwide practices in using the data. quality of our program by participating in the LMU IDEAL institute. Our Data Team improves the quality of instruction and intervention for our students. In teacher coaching, we are able to increase the admin and teacher leader staff devoted to coaching teachers and to improve the opportunities for teachers to participate in conferences or external p.d. to increase the quality of instruction and best meet the needs of our increased staffing to provide choral music and musical theater classes for our students. In professional development, we have increased ensure that English Learners are supported through progress monitoring, ELD, and testing. In the Broad Course of Study, we have novels for ELA as consumables. In supporting our English learners, we have added an EL Coordinator and ELPAC testing coordinator to student ratios so that students receive additional support and intervention based on data. In curriculum and supplies, we provide student Practice Math classroom as an intervention class for students on the verge of CAASPP proficiency, and we maintain low overall teacher to In academic intervention we have added two extra teachers to support our 6th and 7th graders in math intervention. We have added a

school options. The Communication action increases the technological tools available for families to access communication with the school technological aspects of their child's education. High school nights are provided to increase the available information to families about high and college, and advocate for their children. Technology workshops increase the support available to parents to learn how to navigate the parents to build strong relationships with the school and to learn how to successfully support their students' learning, navigate high school College Success Services, Parents as Leaders, Parent Meetings, and Parent Training all add capacity for outreach and programming for our

families as needed added services in workshops, parent newsletters, resources for students, families and staff and outreach and follow up with individua The Mental Health Program increases on-site staff devoted to school-wide support for students. The Mental Health Team Outreach provides

increases staffing and resources for the staff to learn together and continue to develop a positive culture and climate learning increases staff time devoted to schoolwide social emotional learning. Staff professional development on culture and climate attendance increases the staff time devoted to monitoring attendance and implementing the re-engagement protocol. Social emotional and implement activities, celebrations and rewards for students as incentives for their hard work and positive participation. PBIS and By providing uniform and spirit wear, we are increasing access for all of our students. Our Den Days increase the staffing available to plan

Instructions

Plan Summary

Stakeholder Engagement

Goals and Actions

Increased or Improved Services for Foster Youth, English Learners, and Low-Income Students

For additional questions or technical assistance related to the completion of the LCAP template, please contact the local COE, or the California Department of Education's (CDE's) Local Agency Systems Support Office by phone at 916-319-0809 or by email at <u>Icff@cde.ca.gov</u>

Introduction and Instructions

planning process in the Local Control and Accountability Plan (LCAP) using the template adopted by the State Board of Education progress within eight state priority areas encompassing all statutory metrics (COEs have ten state priorities). LEAs document the results of this The Local Control Funding Formula (LCFF) requires LEAs to engage their local stakeholders in an annual planning process to evaluate their

The LCAP development process serves three distinct, but related functions

- about the use of limited resources to meet student and community needs to ensure opportunities and outcomes are improved for all teaching and learning performance data. Local educational agencies (LEAs) should continually evaluate the hard choices they make Comprehensive Strategic Planning: The process of developing and annually updating the LCAP supports comprehensive strategic planning (California Education Code [EC] 52064(e)(1)). Strategic planning that is comprehensive connects budgetary decisions to
- programs and services. Effective strategic planning will incorporate these perspectives and insights in order to identify potential goals and actions to be included in the LCAP. **Meaningful Stakeholder Engagement:** The LCAP development process should result in an LCAP that reflects decisions made through meaningful stakeholder engagement (*EC* 52064(e)(1)). Local stakeholders possess valuable perspectives and insights about an LEA's
- Accountability and Compliance: The LCAP serves an important accountability function because aspects of the LCAP template require LEAs to show that they have complied with various requirements specified in the LCFF statutes and regulations, most notably:
- 0 Demonstrating that LEAs are increasing or improving services for foster youth, English learners, and low-income students in proportion to the amount of additional funding those students generate under LCFF (*EC* 52064(b)(4-6)).

- Establishing goals, supported by actions and related expenditures, that address the statutory priority areas and statutory metrics (EC 52064(b)(1) & (2)).
- Annually reviewing and updating the LCAP to reflect progress toward the goals (EC 52064(b)(7))

not and cannot reflect the full development process, just as the LCAP template itself is not intended as a stakeholder engagement tool with stakeholders that (c) meets legal requirements, as reflected in the final adopted LCAP. The sections included within the LCAP template do outcome of their LCAP development process, which should: (a) reflect comprehensive strategic planning (b) through meaningful engagement The LCAP template, like each LEA's final adopted LCAP, is a document, not a process. LEAs must use the template to memorialize the

and actual expenditures are aligned 52068, and 52070. The LCAP must clearly articulate to which entity's budget (school district or county superintendent of schools) all budgeted school district may adopt and file for review and approval a single LCAP consistent with the requirements in EC sections 52060, 52062, 52066 If a county superintendent of schools has jurisdiction over a single school district, the county board of education and the governing board of the

stakeholders and the public. learners, and low-income students, and to streamline the information presented within the LCAP to make adopted LCAPs more accessible for included in the LCAP, including actions that contribute to meeting the requirement to increase or improve services for foster youth, English The revised LCAP template for the 2021–22, 2022–23, and 2023–24 school years reflects statutory changes made through Assembly Bill 1840 (Committee on Budget), Chapter 243, Statutes of 2018. These statutory changes enhance transparency regarding expenditures on actions

മ whether those strategies are leading to improved opportunities and outcomes for students. LEAs are strongly encouraged to use language and At its most basic, the adopted LCAP should attempt to distill not just what the LEA is doing, but also allow stakeholders to understand why, and level of detail in their adopted LCAPs intended to be meaningful and accessible for the LEA's diverse stakeholders and the broader public.

strategic planning and stakeholder engagement functions In developing and finalizing the LCAP for adoption, LEAs are encouraged to keep the following overarching frame at the forefront of the

budgetary resources to respond to student and community needs, and address any performance gaps, including by meeting its Given present performance across the state priorities and on indicators in the California School Dashboard, how is the LEA using its obligation to increase or improve services for foster youth, English learners, and low-income students?

research, and experience, will have the biggest impact on behalf of its students LEAs are encouraged to focus on a set of metrics or a set of actions that the LEA believes, based on input gathered from stakeholders

These instructions address the requirements for each section of the LCAP, but may include information about effective practices when developing the LCAP and completing the LCAP itself. Additionally, information is included at the beginning of each section emphasizing the purpose that each section serves

Plan Summary

Purpose

community as well as relevant information about student needs and performance. In order to provide a meaningful context for the rest of the A well-developed Plan Summary section provides a meaningful context for the LCAP. This section provides information about an LEA's LCAP, the content of this section should be clearly and meaningfully related to the content included in the subsequent sections of the LCAP.

Requirements and Instructions

can enable a reader to more fully understand an LEA's LCAP. or employment, the number and size of specific schools, recent community challenges, and other such information as an LEA wishes to include General Information – Briefly describe the students and community. For example, information about an LEA in terms of geography, enrollment,

students increases or improvements in services for foster youth, English learners, and low-income students have led to improved performance for these most proud of and how does the LEA plan to maintain or build upon that success? This may include identifying specific examples of how past Dashboard, progress toward LCAP goals, local self-assessment tools, stakeholder input, and any other information, what progress is the LEA **Reflections: Successes** – Based on a review of performance on the state indicators and local performance indicators included in the

"Orange" performance category or any local indicator where the LEA received a "Not Met" or "Not Met for Two or More Years" rating AND (b) steps is the LEA planning to take to address these areas of low performance and performance gaps? Other needs may be identified using any state indicator for which performance for any student group was two or more performance levels below the "all student" performance. What locally collected data including data collected to inform the self-reflection tools and reporting local indicators on the Dashboard **Reflections: Identified Need** – Referring to the Dashboard, identify: (a) any state indicator for which overall performance was in the "Red" or

LCAP Highlights – Identify and briefly summarize the key features of this year's LCAP

under the Every Student Succeeds Act must respond to the following prompts: Comprehensive Support and Improvement – An LEA with a school or schools identified for comprehensive support and improvement (CSI)

- Schools Identified: Identify the schools within the LEA that have been identified for CSI
- the implementation of the CSI plan. school-level needs assessment, evidence-based interventions, and the identification of any resource inequities to be addressed through Support for Identified Schools: Describe how the LEA has or will support the identified schools in developing CSI plans that included a

Monitoring and Evaluating Effectiveness: Describe how the LEA will monitor and evaluate the implementation and effectiveness of the CSI plan to support student and school improvement.

Stakeholder Engagement

rurpose

priorities (EC 52064(e)(1)). Stakeholder engagement is an ongoing, annual process engagement should support comprehensive strategic planning, accountability, and improvement across the state priorities and locally identified groups identified by LCFF, is critical to the development of the LCAP and the budget process. Consistent with statute, such stakeholder Significant and purposeful engagement of parents, students, educators, and other stakeholders, including those representing the student

the impact of that engagement. LEAs are encouraged to keep this goal in the forefront when completing this section. stakeholders that participated in the LCAP development process and the broader public understand how the LEA engaged stakeholders and This section is designed to reflect how stakeholder engagement influenced the decisions reflected in the adopted LCAP. The goal is to allow

shared with, and LEAs should request input from, schoolsite-level advisory groups, as applicable (e.g., schoolsite councils, English Learner with teachers, principals, administrators, other school personnel, parents, and students in developing the LCAP. The LCAP should also be also consult with the special education local plan area administrator(s) when developing the LCAP. Statute requires charter schools to consult superintendent is required by statute to respond in writing to the comments received from these committees. School districts and COEs must districts and COEs must share it with the Parent Advisory Committee and, if applicable, to its English Learner Parent Advisory Committee. The principals, administrators, other school personnel, local bargaining units of the LEA, parents, and students. Before adopting the LCAP, school Statute and regulations specify the stakeholder groups that school districts and COEs must consult when developing the LCAP: teachers Advisory Councils, student advisory groups, etc.), to facilitate alignment between schoolsite and district-level goals and actions

advisory group composition, can be found under Resources on the following web page of the CDE's website: https://www.cde.ca.gov/re/lc/ Information and resources that support effective stakeholder engagement, define student consultation, and provide the requirements

Requirements and Instructions

provided to highlight the legal requirements for stakeholder engagement in the LCAP development process: Below is an excerpt from the 2018–19 Guide for Annual Audits of K-12 Local Education Agencies and State Compliance Reporting, which is

Local Control and Accountability Plan:

For county offices of education and school districts only, verify the LEA:

a) Presented the local control and accountability plan to the parent advisory committee in accordance with Education Code section 52062(a)(1) or 52068(a)(1), as appropriate

- b) If applicable, presented the local control and accountability plan to the English learner parent advisory committee, in accordance with Education Code section 52062(a)(2) or 52068(a)(2), as appropriate
- <u>C</u> Notified members of the public of the opportunity to submit comments regarding specific actions and expenditures proposed to be appropriate. included in the local control and accountability plan in accordance with Education Code section 52062(a)(3) or 52068(a)(3), as
- <u>a</u> Held at least one public hearing in accordance with Education Code section 52062(b)(1) or 52068(b)(1), as appropriate
- <u>@</u> Adopted the local control and accountability plan in a public meeting in accordance with Education Code section 52062(b)(2) or 52068(b)(2), as appropriate

Prompt 1: "A summary of the stakeholder process and how the stakeholder engagement was considered before finalizing the LCAP."

strategies with stakeholders. A response may also include information about an LEA's philosophical approach to stakeholder engagement. A sufficient response to this prompt must include general information about the timeline of the process and meetings or other engagement minimum, describing how the LEA met its obligation to consult with all statutorily required stakeholder groups as applicable to the type of LEA. Describe the stakeholder engagement process used by the LEA to involve stakeholders in the development of the LCAP, including, at a

Prompt 2: "A summary of the feedback provided by specific stakeholder groups."

trends, or inputs that emerged from an analysis of the feedback received from stakeholders Describe and summarize the stakeholder feedback provided by specific stakeholders. A sufficient response to this prompt will indicate ideas,

Prompt 3: "A description of the aspects of the LCAP that were influenced by specific stakeholder input.

prompt, "aspects" of an LCAP that may have been influenced by stakeholder input can include, but are not necessarily limited to requests within the context of the budgetary resources available or otherwise prioritized areas of focus within the LCAP. For the purposes of this response to the stakeholder feedback described in response to Prompt 2. This may include a description of how the LEA prioritized stakeholder process influenced the development of the LCAP. The response must describe aspects of the LCAP that were influenced by or developed in A sufficient response to this prompt will provide stakeholders and the public clear, specific information about how the stakeholder engagement

- Inclusion of a goal or decision to pursue a Focus Goal (as described below)
- Inclusion of metrics other than the statutorily required metrics
- Determination of the desired outcome on one or more metrics
- Inclusion of performance by one or more student groups in the Measuring and Reporting Results subsection
- Inclusion of action(s) or a group of actions
- Elimination of action(s) or group of actions
- Changes to the level of proposed expenditures for one or more actions

- Inclusion of action(s) as contributing to increased or improved services for unduplicated services
- Determination of effectiveness of the specific actions to achieve the goal
- Determination of material differences in expenditures
- Determination of changes made to a goal for the ensuing LCAP year based on the annual update process
- Determination of challenges or successes in the implementation of actions

Goals and Actions

Purpose

outcomes, actions, and expenditures. performance data and strategies and actions that could be pursued, the LEA decided to pursue this goal, and the related metrics, expected outcomes, and the actions included in the goal should be in alignment. The explanation for why the LEA included a goal is an opportunity for accomplish the goal, and how the LEA will know when it has accomplished the goal. A goal statement, associated metrics and expected Well-developed goals will clearly communicate to stakeholders what the LEA plans to accomplish, what the LEA plans to do in order to LEAs to clearly communicate to stakeholders and the public why, among the various strengths and areas for improvement highlighted by

groups when developing goals and the related actions to achieve such goals. performance gaps, or implementing programs or strategies expected to impact outcomes. LEAs should assess the performance of their student A well-developed goal can be focused on the performance relative to a metric or metrics for all students, a specific student group(s), narrowing

Requirements and Instructions

should consider performance on the state and local indicators, including their locally collected and reported data for the local indicators that are included in the Dashboard in determining whether and how to prioritize its goals within the LCAP. LEAs should prioritize the goals, specific actions, and related expenditures included within the LCAP within one or more state priorities. LEAs

In order to support prioritization of goals, the LCAP template provides LEAs with the option of developing three different kinds of goals:

- improvement. A Focus Goal statement will be time bound and make clear how the goal is to be measured Focus Goal: A Focus Goal is relatively more concentrated in scope and may focus on a fewer number of metrics to measure
- Broad Goal: A Broad Goal is relatively less concentrated in its scope and may focus on improving performance across a wide range of metrics
- Maintenance of Progress Goal: A Maintenance of Progress Goal includes actions that may be ongoing without significant changes and allows an LEA to track performance on any metrics not addressed in the other goals of the LCAP.

At a minimum, the LCAP must address all LCFF priorities and associated metrics

Focus Goal(s,

the metric(s) by which achievement of the goal will be measured and the time frame according to which the LEA expects to achieve the goal address areas of need that may require or benefit from a more specific and data intensive approach. The Focus Goal can explicitly reference Goal Description: The description provided for a Focus Goal must be specific, measurable, and time bound. An LEA develops a Focus Goal to

consultation with stakeholders. LEAs are encouraged to promote transparency and understanding around the decision to pursue a focus goal. on Dashboard data or other locally collected data. LEAs must describe how the LEA identified this goal for focused attention, including relevant Explanation of why the LEA has developed this goal: Explain why the LEA has chosen to prioritize this goal. An explanation must be based

Broad Goal

measuring progress toward the goal outcomes in a cohesive and consistent manner. A goal description is specific enough to be measurable in either quantitative or qualitative clearly aligned with the expected measurable outcomes included for the goal. The goal description organizes the actions and expected Goal Description: Describe what the LEA plans to achieve through the actions included in the goal. The description of a broad goal will be terms. A broad goal is not as specific as a focus goal. While it is specific enough to be measurable, there are many different metrics for

together will help achieve the goal **Explanation of why the LEA has developed this goal:** Explain why the LEA developed this goal and how the actions and metrics grouped

Maintenance of Progress Goal

maintain actions and monitor progress while focusing implementation efforts on the actions covered by other goals in the LCAP state priorities and metrics to be addressed in this section are those for which the LEA, in consultation with stakeholders, has determined to in the LCAP. Use this type of goal to address the state priorities and applicable metrics not addressed within the other goals in the LCAP. The Goal Description: Describe how the LEA intends to maintain the progress made in the LCFF State Priorities not addressed by the other goals

Explanation of why the LEA has developed this goal: Explain how the actions will sustain the progress exemplified by the related metrics

Measuring and Reporting Results:

performance gaps For each LCAP year, identify the metric(s) that the LEA will use to track progress toward the expected outcomes. LEAs are encouraged to identify metrics for specific student groups, as appropriate, including expected outcomes that would reflect narrowing of any existing

the three-year plan. LEAs may use data as reported on the 2019 Dashboard for the baseline of a metric only if that data represents the most Include in the baseline column the most recent data associated with this metric available at the time of adoption of the LCAP for the first year of recent available (e.g. high school graduation rate).

Achievement Data System (CALPADS) or data that the LEA has recently submitted to CALPADS. Because final 2020–2021 outcomes on some Using the most recent data available may involve reviewing data the LEA is preparing for submission to the California Longitudinal Pupil

may include a point in time calculation taken each year on the same date for comparability purposes metrics may not be computable at the time the 2021-24 LCAP is adopted (e.g. graduation rate, suspension rate), the most recent data available

The baseline data shall remain unchanged throughout the three-year LCAP

Complete the table as follows

- Metric: Indicate how progress is being measured using a metric.
- associated with a metric. Indicate the school year to which the data applies, consistent with the instructions above Baseline: Enter the baseline when completing the LCAP for 2021–22. As described above, the baseline is the most recent data
- data applies, consistent with the instructions above Year 1 Outcome: When completing the LCAP for 2022-23, enter the most recent data available. Indicate the school year to which the
- data applies, consistent with the instructions above. Year 2 Outcome: When completing the LCAP for 2023–24, enter the most recent data available. Indicate the school year to which the
- column will be part of the Annual Update for that year. data applies, consistent with the instructions above. The 2024–25 LCAP will be the first year in the next three-year cycle. Completing this Year 3 Outcome: When completing the LCAP for 2024–25, enter the most recent data available. Indicate the school year to which the
- expects to achieve by the end of the 2023-24 LCAP year. Desired Outcome for 2023-24: When completing the first year of the LCAP, enter the desired outcome for the relevant metric the LEA

Timeline for completing the "Measuring and Reporting Results" part of the Goal.

Enter information in this box when completing the LCAP for 2021–22 .	Enter information in this box when completing the LCAP for 2024–25 . Leave blank until then.	Enter information in this box when completing the LCAP for 2023–24 . Leave blank until then.	Enter information in this box when completing the LCAP for 2022–23 . Leave blank until then.	Enter information in this box when completing the LCAP for 2021–22 .	Enter information in this box when completing the LCAP for 2021–22 .
Desired Outcome for Year 3 (2023-24)	Year 3 Outcome	Year 2 Outcome	Year 1 Outcome	Baseline	Metric

more metrics (e.g., implementation of state academic content and performance standards), the LEA must identify a metric to use within the metrics for the related state priorities, in each LCAP year as applicable to the type of LEA. To the extent a state priority does not specify one or The metrics may be quantitative or qualitative; but at minimum, an LEA's LCAP must include goals that are measured using all of the applicable indicators within the Dashboard LCAP. For these state priorities, LEAs are encouraged to use metrics based on or reported through the relevant self-reflection tool for local

of the action. Enter the total amount of expenditures associated with this action. Budgeted expenditures from specific fund sources will be the requirements in California Code of Regulations, Title 5 [5 CCR] Section 15496(b) in the Increased or Improved Services Section of the as described in the Increased or Improved Services section using a "Y" for Yes or an "N" for No. (Note: for each such action offered on an provided in the summary expenditure tables. Indicate whether the action contributes to meeting the increase or improved services requirement **Actions**: Enter the action number. Provide a short title for the action. This title will also appear in the expenditure tables. Provide a description LEA-wide or schoolwide basis, the LEA will need to provide additional information in the Increased or Improved Summary Section to address

Section 306, provided to students and professional development activities specific to English learners subgroup must include specific actions in the LCAP related to, at a minimum, the language acquisition programs, as defined in EC Actions for English Learners: School districts, COEs, and charter schools that have a numerically significant English learner student

subgroup are encouraged to include specific actions in the LCAP designed to meet needs specific to Foster Youth students Actions for Foster Youth: School districts, COEs, and charter schools that have a numerically significant Foster Youth student

Goal Analysis:

Enter the LCAP Year

achieving the goal. Respond to the prompts as instructed Using actual annual measurable outcome data, including data from the Dashboard, analyze whether the planned actions were effective in

- action or implemented a planned action in a manner that differs substantively from how it was described in the adopted LCAP. successes experienced with the implementation process. This must include any instance where the LEA did not implement a planned Describe the overall implementation of the actions to achieve the articulated goal. Include a discussion of relevant challenges and
- Explain material differences between Budgeted Expenditures and Estimated Actual Expenditures. Minor variances in expenditures do not need to be addressed, and a dollar-for-dollar accounting is not required
- group of specific metrics within the goal that are applicable to the action(s). Grouping actions with metrics will allow for more robust stakeholders. LEAs are encouraged to use such an approach when goals include multiple actions and metrics that are not closely analysis of whether the strategy the LEA is using to impact a specified set of metrics is working and increase transparency for may assess the effectiveness of a single action or group of actions within the goal in the context of performance on a single metric or in a goal will be intended to improve performance on all of the metrics associated with the goal. When responding to this prompt, LEAs Describe the effectiveness of the specific actions to achieve the articulated goal as measured by the LEA. In some cases, not all actions
- analysis of the data provided in the Dashboard or other local data, as applicable. Describe any changes made to this goal, expected outcomes, metrics, or actions to achieve this goal as a result of this analysis and

Students Increased or Improved Services for Foster Youth, English Learners, and Low-Income

Purpose

section must align with the actions included in the Goals and Actions section as contributing. sufficiently succinct to promote a broader understanding of stakeholders to facilitate their ability to provide input. An LEA's description in this schoolwide actions identified for this purpose meet regulatory requirements. Descriptions provided should include sufficient detail yet be section, of how an LEA plans to increase or improved services for its unduplicated students as compared to all students and how LEA-wide or A well-written Increased or Improved Services section provides stakeholders with a comprehensive description, within a single dedicated

Requirements and Instructions

This section must be completed for each LCAP year.

the copy of the section, complete the section as required for the relevant LCAP year. Retain all prior year sections for each of the three years When developing the LCAP in year 2 or year 3, copy the "Increased or Improved Services" section and enter the appropriate LCAP year. Using

Percentage to Increase or Improve Services: Identify the percentage by which services for unduplicated pupils must be increased or improved as compared to the services provided to all students in the LCAP year as calculated pursuant to 5 CCR Section 15496(a)(7).

of the amount of funds apportioned on the basis of the number and concentration of unduplicated pupils for the LCAP year Increased Apportionment based on the enrollment of Foster Youth, English Learners, and Low-Income Students: Specify the estimate

Required Descriptions:

actions are effective in meeting the goals for these students explanation of (1) how the needs of foster youth, English learners, and low-income students were considered first, and (2) how these For each action being provided to an entire school, or across the entire school district or county office of education (COE), an

as expected, and this determination must reflect evidence of outcome data or actual implementation to date any such actions continued into the 2021–24 LCAP from the 2017–2020 LCAP, the LEA must determine whether or not the action was effective pupils and provided on an LEA-wide or schoolwide basis, the LEA must include an explanation consistent with 5 CCR Section 15496(b). For For each action included in the Goals and Actions section as contributing to the increased or improved services requirement for unduplicated

goals for unduplicated students when the LEA explains how: Principally Directed and Effective: An LEA demonstrates how an action is principally directed towards and effective in meeting the LEA's

- It considers the needs, conditions, or circumstances of its unduplicated pupils
- The action, or aspect(s) of the action (including, for example, its design, content, methods, or location), is based on these considerations
- The action is intended to help achieve an expected measurable outcome of the associated goal

As such, the response provided in this section may rely on a needs assessment of unduplicated students

not meet the increase or improve services standard because enrolling students is not the same as serving students as to how, are not sufficient. Further, simply stating that an LEA has a high enrollment percentage of a specific student group or groups does Conclusory statements that a service will help achieve an expected outcome for the goal, without an explicit connection or further explanation

it might justify LEA-wide or schoolwide actions to address this area of need in the following way: For example, if an LEA determines that low-income students have a significantly lower attendance rate than the attendance rate for all students

After assessing the needs, conditions, and circumstances of our low-income students, we learned that the attendance rate of our low-income students is 7% lower than the attendance rate for all students. (Needs, Conditions, Circumstances [Principally Directed])

as well as a districtwide educational campaign on the benefits of high attendance rates. (Contributing Action(s)) does not emphasize the importance of attendance. Goal N, Actions X, Y, and Z provide additional transportation and nutritional resources to address some of the major causes of absenteeism, including lack of reliable transportation and food, as well as a school climate that In order to address this condition of our low-income students, we will develop and implement a new attendance program that is designed

associated with the chronic stresses and experiences of a socio-economically disadvantaged status, we expect that the attendance rate These actions are being provided on an LEA-wide basis and we expect/hope that all students with less than a 100% attendance rate wil Outcomes [Effective In]) for our low-income students will increase significantly more than the average attendance rate of all other students. (Measurable benefit. However, because of the significantly lower attendance rate of low-income students, and because the actions meet needs most

described above. In the case of COEs and charter schools, schoolwide and LEA-wide are considered to be synonymous. COEs and Charter Schools: Describe how actions included as contributing to meeting the increased or improved services requirement on an LEA-wide basis are principally directed to and effective in meeting its goals for unduplicated pupils in the state and any local priorities as

For School Districts Only:

Actions Provided on an LEA-Wide Basis

principally directed to and effective in meeting its goals for unduplicated pupils in the state and any local priorities as described above Unduplicated Percentage > 55%: For school districts with an unduplicated pupil percentage of 55% or more, describe how these actions are

actions are the most effective use of the funds to meet these goals for its unduplicated pupils. Provide the basis for this determination principally directed to and effective in meeting its goals for unduplicated pupils in the state and any local priorities. Also describe how the including any alternatives considered, supporting research, experience, or educational theory. *Unduplicated Percentage* < 55%: For school districts with an unduplicated pupil percentage of less than 55%, describe how these actions are

Actions Provided on a Schoolwide Basis:

description supporting the use of the funds on a schoolwide basis School Districts must identify in the description those actions being funded and provided on a schoolwide basis, and include the required

meeting its goals for its unduplicated pupils in the state and any local priorities For schools with 40% or more enrollment of unduplicated pupils: Describe how these actions are principally directed to and effective in

For school districts expending funds on a schoolwide basis at a school with less than 40% enrollment of unduplicated pupils:

youth, English learners, and low-income students in the state and any local priorities. Describe how these actions are principally directed to and how the actions are the most effective use of the funds to meet its goals for foster

percentage required." "A description of how services for foster youth, English learners, and low-income students are being increased or improved by the

pupils as compared to the services the LEA provides to all students for the relevant LCAP year. must address how these action(s) are expected to result in the required proportional increase or improvement in services for unduplicated grow services in quality and to increase services means to grow services in quantity. Services are increased or improved by those actions in the by at least the percentage calculated as compared to the services provided for all students in the LCAP year. To improve services means to Consistent with the requirements of 5 CCR Section 15496, describe how services provided for unduplicated pupils are increased or improved LCAP that are included in the Goals and Actions section as contributing to the increased or improved services requirement. This description

Expenditure Tables

Expenditure Tables. All information is entered into the Data Entry table. Do not enter data into the other tables Complete the Data Entry table for each action in the LCAP. The information entered into this table will automatically populate the other

The following expenditure tables are required to be included in the LCAP as adopted by the local governing board or governing body:

- Table 1: Actions
- Table 2: Total Expenditures
- Table 3: Contributing Expenditures
- Table 4: Annual Update Expenditures

included. The Data Entry table may be included in the LCAP as adopted by the local governing board or governing body, but is not required to be

In the Data Entry table, provide the following information for each action in the LCAP for the relevant LCAP year:

- Goal #: Enter the LCAP Goal number for the action
- Action #: Enter the action's number as indicated in the LCAP Goal.
- Action Title: Provide a title of the action.

- Student Group(s): Indicate the student group or groups who will be the primary beneficiary of the action by entering "All", or by entering a specific student group or groups
- Increased / Improved: Type "Yes" if the action is included as contributing to meeting the increased or improved services; OR, type "No" if the action is **not** included as contributing to meeting the increased or improved services
- If "Yes" is entered into the Contributing column, then complete the following columns
- unduplicated student groups. entire educational program of a single school. An action that is limited in its scope is an action that serves only one or more that is LEA-wide in scope upgrades the entire educational program of the LEA. An action that is schoolwide in scope upgrades the Scope: The scope of an action may be LEA-wide (i.e. districtwide, countywide, or charterwide), schoolwide, or limited. An action
- 0 Unduplicated Student Group(s): Regardless of scope, contributing actions serve one or more unduplicated student groups. students receive. Indicate one or more unduplicated student groups for whom services are being increased or improved as compared to what all
- 0 high schools or grades K-5), as appropriate. enter "Specific Schools" or "Specific Grade Spans". Identify the individual school or a subset of schools or grade spans (e.g., all must indicate "All Schools". If the action is provided to specific schools within the LEA or specific grade spans only, the LEA must Location: Identify the location where the action will be provided. If the action is provided to all schools within the LEA, the LEA
- which the action will be implemented. For example, an LEA might enter "1 Year", or "2 Years", or "6 Months' **Time Span**: Enter "ongoing" if the action will be implemented for an indeterminate period of time. Otherwise, indicate the span of time for
- Personnel Expense: This column will be automatically calculated based on information provided in the following columns:
- 0 **Total Personnel**: Enter the total amount of personnel expenditures utilized to implement this action
- Total Non-Personnel: This amount will be automatically calculated
- LCFF Funds: Enter the total amount of LCFF funds utilized to implement this action, if any. LCFF funds include all funds that make up an Improvement Block Grant, and Home-To-School Transportation). LEA's total LCFF target (i.e. base grant, grade span adjustment, supplemental grant, concentration grant, Targeted Instructional
- Other State Funds: Enter the total amount of Other State Funds utilized to implement this action, if any
- Local Funds: Enter the total amount of Local Funds utilized to implement this action, if any

- Federal Funds: Enter the total amount of Federal Funds utilized to implement this action, if any.
- Total Funds: This amount is automatically calculated based on amounts entered in the previous four columns.

Contributing Expenditure Table

Schoolwide Total:	Limited Total:	LEA-wide Total:	Total:	Totals by Type
€9	\$ 28,000	\$ 998,487	\$ 1,026,487	Total LCFF Funds
\$	\$ 28,000	\$ 1,106,967	\$ 1,134,967	Total Funds

ے		_	_	_	_	_	_	_	_	_	_	_	_	_	_	_	_	_	_	_	_	_	_	_	_	_	_	_	_	_	_	_	_	_	_	Goal #	
G	וטו	വ	ഗ	വ	വ	ΩI	Οī	4	4	4	4	4	4	4	ω	ω	ω	ω	ω	ω	ω	2	2	2	2	2	2	2	_	_	_	_	_	_	_	Action #	
							Summer Enrichment							Technology							Curriculum & Supplies							Academic Intervention							Blended Learning	Action Title	
																			LEA-wide						LEA-wide	LEA-wide		LEA-wide								Scope	
																			Low Income, Foster						EL, Low Income, Foster	EL, Low Income, Foster		EL, Low Income, Foster								Unduplicated Student Group(s)	
																																				Location	ocilodiwide lotai.
	. 60	40	60		60	40	40	40	40	40	40		\$ 72,000 \$	40			40	40	\$ 16,572 \$		\$ 22,440 \$		40		\$ 92,016 \$	27,000			66	66		46		\$ 736,128 \$	60	LCFF Funds	
·	· (У)	С				24	۱	₩		٠		\$ 72,000		1	С	↔		\$ 16,572		\$ 22,440	-С)	↔		\$ 92,016			\$ 86,480	σ)	()			·	\$ 736,128	\$ 50,889	Total Funds	١

1	ν r	ა 1	2	2	N	2	N	N	1 (N	N	2	2	2	2	2	2	2	2	2	_	_	_	_	_	_	_		. د				_	_	_	_ .			- د			_ .	- د		
(ω c	ມ (ω	ω	ω	2	N	N	1 (N	N	N	2	_	_	_	_	_	_	_	9	9	9	9	9	9	∞	∞ c	χ (ω α	0 00	00	7	7	7	7	7	7	4 C	ກ (ဘ (တ (o	n c	ກ່ວ
					Teacher Coaching								Professional Development							New Teacher Support						Broad Course of Study						Special Education							Cradication						Support of English Leathers
		!	LEA-wide	LEA-wide	LEA-wide							LEA-wide	LEA-wide													LEA-wide																			Limited
					EL, Low Income, Foster							EL, Low Income, Foster	EL, Low Income, Foster													Low Income, Foster																			ŗ
		÷	€	↔	s							€9	↔				€9	€								ક્ક											6	A 6	A						÷
•	A 4			21,000 \$		€9	€9	69	. •	÷ •			34,539 \$	€9	€9		2,000 \$		↔	€	€9	€9	cs	€9		125,400 \$	€9 +	es e	A (ક્ક ક્ક	€ €	↔	↔	с я (59 (÷ •		10,000		∌ €	⊹ •	÷ €	A 6	A 6	28,000 \$
		1,000	102.000	21,000	21,624	1				•		5,000	56,539		1	-	2,000	25,000	1		1	1				125,400			, 100	64 260	177,480	75,600	1				1 2	10,000	13 000			•		1	28,000

College Success Services LEA-wide EL, Low Income, Foster College Success Services LEA-wide LEA-wide EL, Low Income, Foster Support for Parents of English Learners LEA-wide EL, Low Income, Foster LEA-wide EL, Low Income, Foster LEA-wide EL, Low Income, Foster
Services LEA-wide LEA-wide LEA-wide LEA-wide LEA-wide
LEA-wide ss Services LEA-wide LEA-wide LEA-wide LEA-wide
LEA-wide ss Services LEA-wide LEA-wide LEA-wide LEA-wide
LEA-wide Services LEA-wide LEA-wide LEA-wide LEA-wide
LEA-wide LEA-wide LEA-wide LEA-wide LEA-wide
LEA-wide ss Services LEA-wide LEA-wide LEA-wide
LEA-wide Services LEA-wide LEA-wide LEA-wide
Services LEA-wide LEA-wide LEA-wide
LEA-wide ss Services LEA-wide LEA-wide
LEA-wide Services LEA-wide LEA-wide
EA-wide Services LEA-wide LEA-wide
LEA-wide LEA-wide LEA-wide LEA-wide
EA-wide Services LEA-wide LEA-wide
Services LEA-wide
Services LEA-wide
Services LEA-wide
Services LEA-wide
Services LEA-wide
Services LEA-wide
Services LEA-wide LEA-wide
Services LEA-wide
LEA-wide
LEA-wide
LEA-wide
LEA-wide
LEA-wide
LEA-wide
LEA-wide
LEA-wide
LEA-wide
LEA-wide
LEA-wide
LEA-wide
LEA-wide
LEA-wide
LEA-wide
LEA-wide
LEA-wide
LEA-wide
LEA-wide
LEA-wide

4	4	4	4	4	ω	ω	ω	ω	ω	ω	ω	ω	ω	ω	ω	ω	ω	ω	ω	ω	ω	ω	ω	ω	ω	ω	ω	ω	ω	ω	ω	ω	ນ ເ	υ	ω	ω	ω	ω	ω	ω	ω	ယ	ယ	J.
1 Den Days		_		1 Uniform & Spirit Wear	10	10	10	10	10	10	10 Communication	9	9	9	ဖ	9		9 High School Nights	00	00	Φ	00	00		8 Technology Workshops	7	7	7	7	7		7 Mental Health Team Outreach	n o	ກ ຫ	o	တ		6 Parent Meetings		CJI	ហ	ഗ	o	л
LEA-wide				LEA-wide							LEA-wide							LEA-wide							LEA-wide							LEA-wide						LEA-wide						
EL, Low Income, Foster				Low Income, Foster							EL, Low Income, Foster																					Low Income, Foster						EL, Low Income, Foster						
ક્ક				€							↔																					€9						↔ 1						
63,000 \$	↔	€9		34,000 \$	↔	cs	€9	↔	↔		11,000 \$	↔	€9	↔	↔	↔	↔	↔ .	↔ .	မှ	↔	€9	es	€9	€9	6 9 +	⊕	↔ ↔	€ 9 ·	6 9 ч		2,000 \$	n U) ()	€9	⇔		102,000 \$	₩.	€9	6	Ө (€ €	A
63,000	1	1	ı	34,000							11,000	ı	•	•				ı	-	-	ı	ı	ı			1	ı	1	1		,	2,000			,		,	102,000	ı	-	ı			

4	4	4	4	4	4	4	4	4	4	4	4	4	4	4	4	4	4	4	4	4	4	4	4	4	4	. 4	4	- 4	1 4	4 4	4	4	4	4	4	4	4	4	1
5	9	9	9	9	9	œ	œ	ω	ω	ω	œ	7	7	7	7	7	တ	တ	တ	6	o	വ	വ	Ŋ	CJ (с п.	4	4 .	1 4	4 4	. ω	ω	ω	ω	ω	2	2	2	١
					Facilities, Health & Safety						Student Reward Trips					Staff P.D. on Culture/Climate					Social Emotional Learning				C	Mental Health Program				Sports and Enrichments					PBIS and Attendance				
															LEA-wide	LEA-wide				LEA-wide				LEA-wide	LEA-wide								LEA-wide	LEA-wide					
															EL, Low Income, Foster	EL, Low Income, Foster				EL, Low Income, Foster				Low Income, Foster	Low Income, Foster								EL, Low Income, Foster	EL, Low Income, Foster					
			↔	↔	€9						↔				€ .	↔				↔				↔	co	•	А			€A.			↔	€9					
	€9			269,352 \$		€9	€9	€9	€9		117,222 \$	€9	€		9,406 \$		€9	€9		92,016 \$	↔	↔ .		72,000 \$	13,000 \$		ンス ス ス ス の の ・ ・ ・ ・ ・ ・ ・ ・ ・ ・ ・ ・ ・ ・ ・		e e	3,000 \$		↔	67,200 \$		€9	₩.	€9	↔	Ð
	1	1	46,404	269,352	78,000	ı	-	ı	ı	ı	117,222	ı	1	1	9,406	126,000	1		1	92,016	1	1	,	72,000	13,000	- 00	25 500		1//,559	3,000			67,200	15,000	1	1	1	ı	•

Totals	LCFF Funds	Other State Funds	Local Funds	Federal Funds	Total Funds	ls Total Personnel	Total Non-
Totale	\$ 2,612,080	\$ 681 613	A	£ 222 171	3 526 764	\$ 2630 136	•

_	_	_	_	_	_	_	_	_	_	_	_	_	_	_	_	_	_	_	_	_	_	_	_	_	_	_	_	<u> </u>		_	_	_	_	_	_	_	_	_	Goal # /
တ	တ	တ	O1	Οī	Οī	Ŋ	СI	Ŋ	ഗ	Ŋ	4	4	4	4	4	4	4	ω	ω	ω	ω	ω	ω	ω	N	2	Ν	2	Ν Ι	2	N	_	_	_	_	_	_	_	Action #
		Support for English Learners								Summer Enrichment						:	Technology							Curriculum & Supplies							Academic Intervention							Blended Learning	Action Title
																																							Student Group(s)
		↔														↔						↔		↔				⇔ +	↔								↔		LCF
	•	28,000														72,000						16,572		22,440			,	92,016	27.000								736,128		LCFF Funds
									\$ 7,000																														Other State Funds
																																							Local Funds
																	↔														es							↔	Feder
																	11,016														86,480							50,889	Federal Funds
₩.		\$ 28,000	€	€9	€	€	€9			\$ 241,500	€9	69	69	69		\$ 72,000		€	⇔ .	€		\$ 16,572		\$ 22,440	↔ .	↔		\$ 92,016			\$ 86,480		⇔	€	φ.		\$ 736,128		Total Funds

	Totals	LCFF Funds	Other State Funds	Local Funds	Federal Funds	Total Funds	Total Personne
--	--------	------------	----------------------	-------------	---------------	-------------	----------------

N 1	1 0	N	2	2	2	2	2	2	2	2	2	2	2	_	_	_	_	_	_	_	_	<u>.</u>			ـ د	د د		_	_	_	_	_	_	_	_	_	Goal #
N 1	1 0	>>	2	2	2	2	_	_	_	_	_	_	_	9	9	9	9	9	9	œ	œ	ω (ω (ω (ο ο	o ~	7	7	7	7	7	7	တ	တ	တ	တ	Action #
						Professional Development							New Teacher Support						Broad Course of Study						special Education							Graduation					Action Title
																																					Student Group(s)
					↔					↔									\$												↔						LCFF Funds
					5,000	34,539				2,000	25,000								125,400												10,404	12,000					-unds
																							\$ 2.474		\$ 75,600												Other State Funds
																																					Local Funds
						€9																	€9														Federal Funds
↔ €		•	ده.	40	••	22,000 \$	ده.	60	ده	ده.	ده	د م	60	د م	46	ده.	60	ده.	40	.			61.786	.	Α			**	مع		مء		.	66	60		Funds
<i>o</i> (,7	١	1			\$ 56,539	1	ı			\$ 25,000	ı	ı	1	ı	1	ı		\$ 125,400	1	ı		\$ 64.260				1	١	Ψ,		\$ 10,404		ਤ I		·	1	Total Funds

		Other State					
Totals	LCFF Funds	Funds	Local Funds	Federal Funds	Total Funds	Total Personnel Total Non-person	Total Non-per
Totals	\$ 2,612,980	\$ 681,613	⇔	\$ 232,171	3,526,764	\$ 2,639,136	↔

69 69				9,000	ers	() () () () () () () () () ()	
€9					lers		
6						Support for Parents of English Learners	ω Ν
9 69							o N
€9							2
€9							2
↔							2
↔							2
↔				\$ 21,120		Parent Training	2
↔							_
↔							_
↔							_
↔							_
↔							_
\$							
↔				\$ 31,000		College Success Services	
↔							ΟΊ
↔							Οī
↔							ΟΊ
↔							Ŋ
↔							ΟΊ
↔							ΟΊ
↔							ΟΊ
↔							4
↔							4
↔							4
↔							4
↔							4
€9							
€9				\$ 20,000		Data Team	
€9							ω
↔							ω
\$							ω
							ω
\$ 102,000				\$ 102,000			ω
↔							ω
↔				\$ 21,624		Teacher Coaching	ω
Total Funds	Federal Funds	Local Funds	Other State Funds	LCFF Funds	Student Group(s)	Action Title	Action #

	Totals	LCFF Funds	Other State Funds	Local Funds	Federal Funds	Total Funds	Total Personne
--	--------	------------	----------------------	-------------	---------------	-------------	----------------

-							œ	c
· (A							, ω	, ω
Ψ.							œ	ω
↔							œ	ω
٠						Technology Workshops	œ	ω
٠							7	ω
₩							7	ω
↔							7	ω
₽							7	ω
↔							7	ω
							7	ω
\$ 2,000				\$ 2,000		Mental Health Team Outreach	7	ω
↔							တ	ω
							o	ω
⇔							0	ω
							တ	ω
·							6	ω
							တ	ω
\$ 102,000				\$ 102,000		Parent Meetings	တ	ω
							Οī	ω
							Οī	ω
↔							Οī	ω
↔							Οī	ω
							ΟΊ	ω
↔							Oī	ω
							Οī	ω
\$ 31,637				\$ 31,637		Family Events	СЛ	ω
↔							4	ω
↔							4	ω
\$							4	ω
↔							4	ω
σ							4	ω
							4	ω
\$ 5,000				\$ 5,000		Parents as Leaders	4	ω
↔							ω	ω
↔							ω	ω
⇔							ω	ω
⇔							ω	З
Total Funds	Federal Funds	Local Funds	Other State Funds	LCFF Funds	Student Group(s)	Action Title	Action #	Goal #

Totals	LCFF Funds	Other State Funds	Local Funds	Federal Funds	Total Funds	Total Personnel
Totals	\$ 2,612,980	\$ 681,613	\$	\$ 232,171	3,526,764	\$ 2,639,136

				10,000	•		د	1
4 13 000				13 000	А			Δ.
						Mental Health Program	טז	4
\$ 25,500				25,500	es		4	4
С							4	4
							4	4
\$ 177,559			177,559	↔			4	4
				3,000	€9	Sports and Enrichments		4
⇔							ω	4
							ω	4
\$ 67,200				67,200	÷		ω	4
				15,000	↔		ω	4
⇔						PBIS and Attendance	ω	4
⇔							2	4
69							2	4
⇔							2	4
69							2	4
							2	4
\$ 63,000				63,000	€9	Den Days	_	4
							_	4
69							_	4
								4
\$ 34,000				34,000	€9	Uniform & Spirit Wear		4
⇔							10	ω
⇔							10	ω
⇔							10	ω
\$							10	ω
⇔							10	ω
								ω
\$ 11,000				11,000	↔	Communication		ω
⇔							9	ω
€							9	ω
69							9	ω
€9							9	ω
С Э							9	ω
69								ω
С						High School Nights	9	ω
⇔							œ	ω
⇔							œ	ω
Total Funds	Federal Funds	Local Funds	Other State Funds	LCFF Funds	Student Group(s) L	Action Title	Action #	Goal #

			Other State					
Totals	LCFF Fund	unds	Funds	Local Funds	Federal Funds	Total Funds	Total Personnel	Total Non-pers
Totals	\$ 2,6	,612,980	\$ 681,613	\$	\$ 232,171	3,526,764	\$ 2,639,136	\$ 887,628

4	4	4	4	4	4	4	4	4	4	4	4	4	4	4	4	4	4	4	4	4	4	4	4	4	Goal #
9	9	9	9	9	9	œ	œ	œ	œ	œ	œ	7	7	7	7	7	တ	တ	တ	တ	တ	O1	СI	5	Action #
					Facilities, Health & Safety						Student Reward Trips					Staff P.D. on Culture/Climate					Social Emotional Learning				Action Title
																									Student Group(s)
				↔							↔				↔					↔				↔	LCFF Funds
			46,404	269,352	78,000						117,222				9,406	126,000				92,016				72,000	Funds
																									Other State Funds
																									Local Funds
																									Federal Funds
	↔						↔	↔					↔					↔	s		s	↔	€9	↔	Total Funds
			46,404	269,352	78,000						117,222				9,406	126,000		1		92,016		1		72,000	-unds

Totals	Totals
\$ 2,6	LCFF Funds
12,980	
2,612,980 \$ 681,613 \$	Funds
\$	Local Funds
\$ 232,171	Federal Funds
3,526,764 \$	Total Funds
\$ 2,639,136 \$	Total Personnel
\$ 887,	Local Funds Federal Funds Total Funds Total Personnel Total Non-person

Totals	Totals
\$ 2,6	LCFF Funds
12,980	
2,612,980 \$ 681,613 \$	Funds
\$	Local Funds
\$ 232,171	Federal Funds
3,526,764 \$	Total Funds
\$ 2,639,136 \$	Total Personnel
\$ 887,	Local Funds Federal Funds Total Funds Total Personnel Total Non-person

•		
	Totals	Totals
	\$ 2,6	LCFF Funds
	12,980	
	2,612,980 \$ 681,613 \$	Funds
	\$	Local Funds
	\$ 232,171	Federal Funds
	3,526,764 \$	Total Funds
	\$ 2,639,136 \$	Total Personnel
	\$ 887,	Local Funds Federal Funds Total Funds Total Personnel Total Non-person